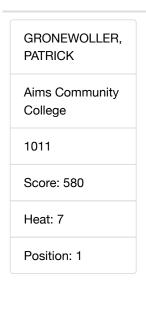
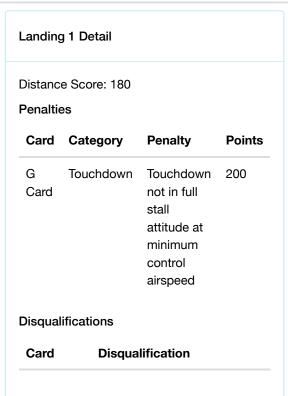
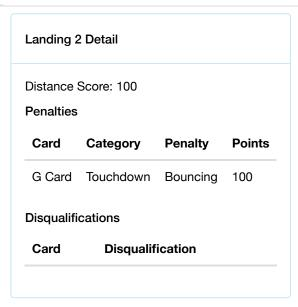
2023 National SAFECON Landings Events

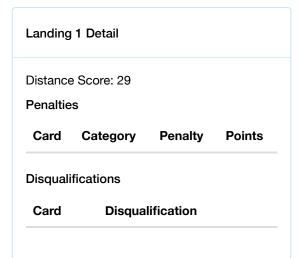
Short Field Landings Detailed Results





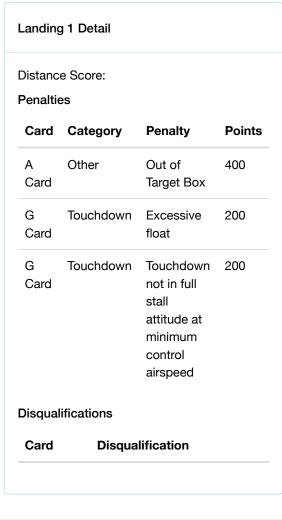


LANG, RYAN
Aims Community College
1012
Score: 771
Heat: 14
Position: 2



Landin	Landing 2 Detail				
Distance Score: 142 Penalties					
Card	Category	Penalty	Points		
G Card	Touchdown	Touchdown not in full stall attitude at minimum control airspeed	200		
G Card	Touchdown	Three-point touchdown (tricycle gear aircraft ONLY)	400		
Disqua	Disqualifications				
Card	Disqua	lification			

Ellis, Dalton
Aims Community College
1013
Score: 1039
Heat: 21
Position: 3



Penaltie	e Score: 39 es		
Card	Category	Penalty	Points
G Card	Final Approach below 100' AGL		200
Disqual	ifications		
Card	Disqua	lification	

Gross, Stephen
Aims Community College
1015
Score: 956
Heat: 28
Position: 4

Distanc Penaltie	e Score: 56 es		
Card	Category	Penalty	Points
G Card	Touchdown	Three-point touchdown (tricycle gear aircraft ONLY)	400
Disqualifications			
Card	Disqua	lification	

Card	Category	Penalty	Points
A Card	Other	Did Not Land	0
G Card	Touchdown	Go- around (own fault)	300
F Card	Final Approach to 100' AGL	Addition of power after reduction	200

Koes, Francis
Aims Community College
1016
Score: DQ
Heat: 35
Position: 2

Landing 1 Detail				
Distance Score: Penalties				
Card	Category	Penalty	Points	
C Card	Climbout	Poor tracking	25	
A Card	Other	Out of Target Box	400	
Disquali	Disqualifications			
Card	Disc	qualification		
G Card	Porp	ooising		

Landing 2 Detail			
Distance Score: Penalties			
Card	Category	Penalty	Points
A Card	Other	Out of Target Box	400
G Card	Touchdown	Three-point touchdown (tricycle gear aircraft ONLY)	400
Disqualifications			
Card	Disqua	lification	

Russo, Luke
Auburn University
1111
Score: 678
Heat: 16
Position: 4

Landing 1 Detail				
Distance Score: 58 Penalties				
Card	Category	Penalty	Points	
G Card	Touchdown	Bouncing	100	
E Card	Base Leg	Too late	400	
Disqualifications				
Card	Disqualif	ication		

Lariding	2 Detail			
Distance	e Score: 120			
Penaltie	s			
Card	Category	Penalty	Points	
Disqualifications				
Card	D '	lification		

Hopkins, Christopher
Auburn University
1112
Score: 111
Heat: 2
Position: 2

Landing	1 Detail			
	e Score: 37			
Penaltie	!S			
Card	Category	Penalty	Points	
E Card	Base Leg	Irregular pattern	25	
Disqualifications				
Card Disqualification				

Landing 2 Detail				
Distance Score: 49				
Penalties				
Card	Category	Penalty	Points	
Disqualifications				
Card	Disqualification			
Oara	2.04			

Hoag, Riley
Auburn University
1114
Score: 178
Heat: 9
Position: 1

Landing 1 Detail					
Distance Score: 53					
Penaltie	Penalties				
Card	Category	Penalty	Points		
Disquali	Disqualifications				
Card	Card Disqualification				

Landing 2 Detail						
2.010.100	Distance Score: 125 Penalties					
Card	Category	Penalty	Points			
Disquali	Disqualifications					
Card Disqualification						

Arinder, Scott
Auburn University
1115
Score: 484
Heat: 23
Position: 3

Card	Category	Penalty	Points	
Jaiu	Jalegory	i Gridity	i Ollits	
A Card	Other	Did Not Land	0	
F Card	Final Turn	Over/Under shooting	50	
G Card	Touchdown	Go-around (own fault)	300	
Disqualifications				

	e Score: 84			
Penaltie	es			
Card	Category	Penalty	Points	
F Card	Final Turn	Over/Under shooting	50	
Disqualifications				
Card	Disau	alification		

Reyzin, Nicholas
Auburn University
1117
Score: 560
Heat: 30
Position: 1

Landing 1 Detail					
Distance Score: Penalties					
Card	Category	Penalty	Points		
A Card	Other	Did Not Land	0		
G Card	Touchdown	Go-around (own fault)	300		
Disqual	Disqualifications				
Card	Disqual	ification			

Distance Score: 110 Penalties				
Card	Category	Penalty	Points	
G Card	Touchdown	Bouncing	100	
F Card	Final Turn	Over/Under shooting	50	
Disqualifications				
Card	Disqua	lification		

Patel, Dev
Averett University
1210
Score: 335
Heat: 12
Position: 2

Landing	1 Detail		
Distance	Score: 40		
Penalties	S		
Card	Category	Penalty	Points
Disqualif	ications		
Card	Disqua	lification	

Landing 2 Detail				
Distance Score: 95 Penalties				
Card	Category	Penalty	Points	
G Card	Touchdown	Touchdown not in full stall attitude at minimum control airspeed	200	
Disqualifications				
Card	Disqua	lification		

Ellison, Blake
Averett University
1211
Score: 222
Heat: 5
Position: 1

Landing	1 Detail				
2.01000	Distance Score: 48 Penalties				
Card	Category	Penalty	Points		
Disqualifications					
Card	Disqua	lification			

Landing 2 Detail					
	Distance Score: 99 Penalties				
Card	Category	Penalty	Points		
C Card	Climbout	Poor tracking	25		
F Card	Final Turn	Over/Under shooting	50		
Disqual	Disqualifications				
Card	Card Disqualification				

Roman-Flores, Ricardo
Averett University
1212
Score: 64
Heat: 33
Position: 3

Landing	1 Detail		
Distance	Score: 9		
Penalties	5		
Card	Category	Penalty	Points
Disqualit	fications		
Card	Diegua	lification	

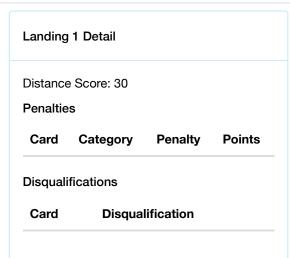
Landing	2 Detail		
Distance Penaltie	e Score: 55 s		
Cond	Catagony	D H	Dainta
Card	Category	Penalty	Points
	fications	Penalty	Points

Mallory, Marshall
Averett University
1215
Score: 128
Heat: 19
Position: 3

Landing 1 Detail					
Distance Penaltie	e Score: 19 s				
Card	Category	Penalty	Points		
G Card	Touchdown	Ballooning	50		
Disqualifications					
Card	Card Disqualification				

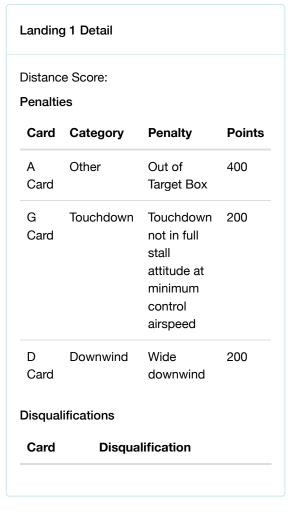
Distance	e Score: 59		
Penaltie	es		
Card	Category	Penalty	Points
Disquali	ifications		
		lification	

Dickinson, Theodore
Averett University
1220
Score: 617
Heat: 26
Position: 4



Penaltie	es		
Card	Category	Penalty	Points
C Card	Climbout	Poor tracking	25
G Card	Touchdown	Three-point touchdown (tricycle gear aircraft ONLY)	400
Disqual	ifications		
Card	Disqua	lification	

Connolly, Joseph
Bridgewater State University
1313
Score: DQ
Heat: 1
Position: 1



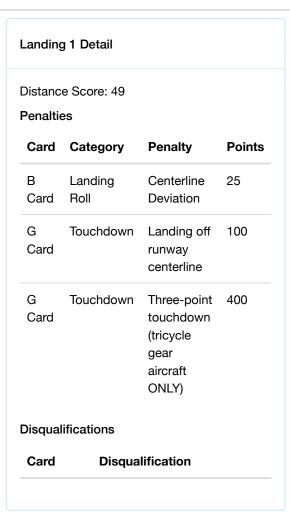
Distanc	e Score: 72		
Penaltie	es		
Card	Category	Penalty	Points
G Card	Touchdown	Touchdown not in full stall attitude at minimum control airspeed	200
F Card	Final Turn	Over/Under shooting	50
E Card	Base Leg	Irregular pattern	25
D Card	Downwind	Wide downwind	200
Disqual	ifications		
Card	Disqu	ualification	
B Card	d Full fl	ap takeoff	

DaCorte, Jack
Bridgewater State University
1315
Score: 995
Heat: 8
Position: 2

Distanc Penaltic	e Score: 195 es		
Card	Category	Penalty	Points
C Card	Climbout	Poor tracking	25
G Card	Touchdown	Ballooning	50
G Card	Touchdown	Touchdown not in full stall attitude at minimum control airspeed	200
D Card	Downwind	Wide downwind	200
Disqual	ifications		
Card	Disqua	lification	

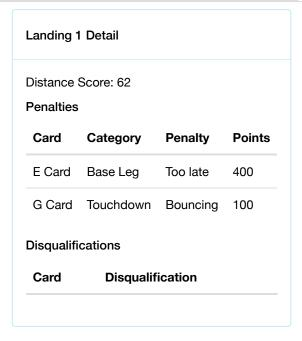
	Penalty	Points
Touchdown	Ballooning	50
Touchdown	Touchdown not in full stall attitude at minimum control airspeed	200
ifications		
	Touchdown	stall attitude at minimum control airspeed

Rodrigues, Darien
Bridgewater State University
1318
Score: 1099
Heat: 29
Position: 3



Distanc Penaltie	e Score: es		
Card	Category	Penalty	Points
B Card	Takeoff Roll	Centerline Deviation	25
G Card	Touchdown	Landing off runway centerline	100
A Card	Other	Out of Target Box	400
Disqual	ifications		
Card	Disqua	lification	

Rossini, Edward
Bridgewater State University
1322
Score: 1137
Heat: 15
Position: 3



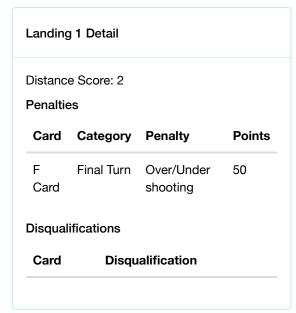
Distance Penaltie	e Score: 100		
Card	Category	Penalty	Points
C Card	Climbout	Poor tracking	25
E Card	Base Leg	Too late	400
G Card	Touchdown	Ballooning	50
Disqual	ifications		
Card	Disqual	ification	

Nielsen, Sonny
Bridgewater State University
1323
Score: 1832
Heat: 22
Position: 4

Distanc Penalti e	e Score: es		
Card	Category	Penalty	Points
C Card	Climbout	Poor tracking	25
A Card	Other	Out of Target Box	400
E Card	Base Leg	Too late	400
G Card	Touchdown	Touchdown not in full stall attitude at minimum control airspeed	200
D Card	Downwind	Wide downwind	200
Disqual	ifications		
Card		lification	

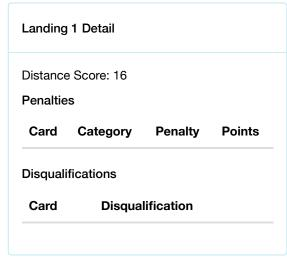
Distanc Penalti e	e Score: 132 es		
Card	Category	Penalty	Points
G Card	Touchdown	Ballooning	50
G Card	Touchdown	Touchdown not in full stall attitude at minimum control airspeed	200
B Card	Landing Roll	Centerline Deviation	25
D Card	Downwind	Wide downwind	200
Disqual	ifications		
Card	Disqua	lification	

Coloma, Sierra
California Aeronautical University
1413
Score: 143
Heat: 33
Position: 4



g ory Pen	•	
-		
ndown Ball		
Idowii Baii	ooning 50	
ıs		
Card Disqualification		

Johnston, Nathan
California Aeronautical University
1415
Score: 39
Heat: 19
Position: 1



Ludwig, Thomas
California Aeronautical University
1417
Score: 278
Heat: 5
Position: 3

Distanc Penalti e	e Score: 38 es		
Card	Category	Penalty	Points
G Card	Touchdown	Touchdown not in full stall attitude at minimum control airspeed	200
Disqual	ifications		
Card	Disqua	lification	

Distance	e Score: 40		
Penaltie	es		
Card	Category	Penalty	Points
.	ifications		

Waldman, Matthew
California Aeronautical University
1419
Score: 372
Heat: 12
Position: 4

Distanc Penaltie	e Score: 105		
Card	Category	Penalty	Points
G Card	Touchdown	Touchdown not in full stall attitude at minimum control airspeed	200
F Card	Final Turn	Over/Under shooting	50
Disqual	ifications		
Card	Disqua	lification	

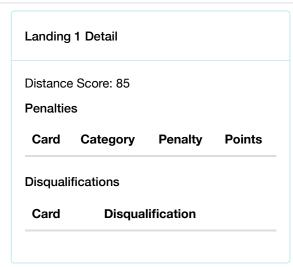
Landing	2 Detail		
Distance Penaltie	e Score: 17		
Card	Category	Penalty	Points
Disquali	fications		
Card	Disqua	lification	

Uyesaka, Jeffrey
California Aeronautical University
1427
Score: 402
Heat: 26
Position: 2

Landing 1	Detail		
Distance S	Score: 194		
Card	Category	Penalty	Points
G Card	Touchdown	Bouncing	100
Disqualifi	cations		
Card	Disqualif	ication	

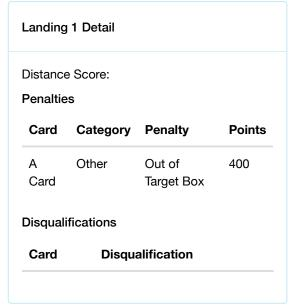
Landing	2 Detail		
Distance Penaltie	e Score: 58		
Card	Category	Penalty	Points
G Card	Touchdown	Ballooning	50
Disquali	fications		
Card	Disquali	fication	

Cvetan, Connor
Embry Riddle Aero. Univ Daytona
1512
Score: 218
Heat: 32
Position: 3



Landing 2	2 Detail		
Distance :	000.0.00		
Card	Category	Penalty	Points
G Card	Touchdown	Bouncing	100
Disqualifi	cations		
Card	Disqualif	ication	

Barbagallo, Dominic
Embry Riddle Aero. Univ Daytona
1513
Score: 569
Heat: 11
Position: 2



Landing 2	2 Detail		
Distance S	000.0.00		
Card	Category	Penalty	Points
G Card	Touchdown	Bouncing	100
Disqualifi	cations		
Card	Disqualif	ication	

Koch, Garrett
Embry Riddle Aero. Univ Daytona
1519
Score: 297
Heat: 18
Position: 3

Distanc Penalti e	e Score: 70		
Card	Category	Penalty	Points
F Card	Final Approach to 100' AGL	Addition of power after reduction	200
Disqual	ifications		
Card	Disqua	alification	

Distance Score: 27 Penalties
Penalties
Card Category Penalty Poi

Contestant

Sparks, Jacob

Embry Riddle
Aero. Univ. Daytona

1520

Score: 70

Heat: 4

Position: 1

Distance Score: 30
Penalties

Card Category Penalty Points

Disqualifications

Card Disqualification

Distance Score: 40
Penalties

Card Category Penalty Points

Disqualifications

Card Disqualification

Weathersby,
Riley

Embry Riddle
Aero. Univ. Daytona

1529

Score: 168

Heat: 25

Position: 4

Landing 1 Detail

Distance Score: 26

Penalties

Card Category Penalty Points

Disqualifications

Card Disqualification

Landing 2 Detail

Distance Score: 42

Penalties

Card Category Penalty Points

G Card Touchdown Bouncing 100

Disqualifications

Card Disqualification

Witt, Gabriel

Embry Riddle
Aero. Univ. Prescott

1611

Score: 63

Heat: 25

Position: 2

Landing 1 Detail

Distance Score: 38

Penalties

Card Category Penalty Points

Disqualifications

Card Disqualification

Distance Score: 25
Penalties
Card Category Penalty Points
Disqualifications
Card Disqualification

Contestant

Fiscu, George

Embry Riddle
Aero. Univ. Prescott

1612

Score: 27

Heat: 11

Position: 4

Distance Score: 19
Penalties

Card Category Penalty Points

Disqualifications

Card Disqualification

Distance Score: 8
Penalties

Card Category Penalty Points

Disqualifications

Card Disqualification

Morse, Hayden

Embry Riddle
Aero. Univ. Prescott

1613

Score: 11

Heat: 4

Position: 3

Distance Score: 4
Penalties
Card Category Penalty Points
Disqualifications
Card Disqualification

Landing 2 Detail

Distance Score: 7

Penalties

Card Category Penalty Points

Disqualifications

Card Disqualification

Dellar, Camden

Embry Riddle
Aero. Univ. Prescott

1614

Score: 94

Heat: 18

Position: 1

Distance Score: 56
Penalties
Card Category Penalty Points
Disqualifications
Card Disqualification

Landing 2 Detail

Distance Score: 38

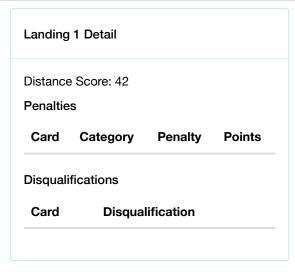
Penalties

Card Category Penalty Points

Disqualifications

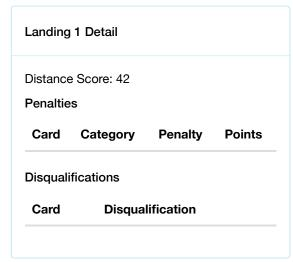
Card Disqualification

Vail, Kenrick
Embry Riddle Aero. Univ Prescott
1627
Score: 62
Heat: 32
Position: 4



Landing	2 Detail		
Distance	e Score: 20		
Penaltie	s		
Card	Category	Penalty	Points
Disquali	fications		
Card	Disqua	lification	

Wood, Zachary
Kansas State University Polytechnic
1712
Score: 46
Heat: 12
Position: 1



Points

McCoy, Austin
Kansas State University Polytechnic
1714
Score: DQ
Heat: 19
Position: 4

Landing	j 1 Detail		
Distance Penaltie	e Score:		
Card	Category	Penalty	Points
A Card	Other	Did Not Land	0
G Card	Touchdown	Go-around (own fault)	300
Disqual	ifications		
Card	Disqualifica	ation	
G Card	Unsafe, care operation	eless, or haza	rdous

Landing	g 2 Detail		
Distance Penaltie	e Score: 47		
Card	Category	Penalty	Points
F Card	Final Turn	Over/Under shooting	50
E Card	Base Leg	Addition of power after reduction	200
Disqual	ifications		
Card	Disqu	alification	

Williams, Grant
Kansas State University Polytechnic
1716
Score: 545
Heat: 5
Position: 2

Landing	1 Detail		
Distance	e Score: 145		
Penaltie	:S		
Card	Category	Penalty	Points
Disquali	fications		
	Diegua	lification	

Landing	2 Detail		
Distance Penaltie			
Card	Category	Penalty	Points
A Card	Other	Out of Target Box	400
Disquali	ifications		
Card	Disqu	alification	

Landing 1 Detail

O'Donnell, Della
Kansas State University Polytechnic
1717
Score: 175
Heat: 26
Position: 3

Distance	Score: 78		
Penaltie	s		
Card	Category	Penalty	Points
C Card	Climbout	Poor tracking	25
Disquali	fications		
Card	Disqua	alification	

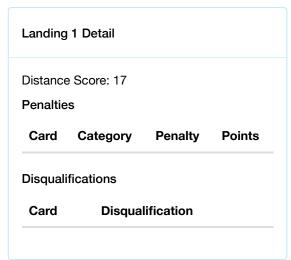
Landing	j 2 Detail		
Distance Penaltie	e Score: 22		
Card	Category	Penalty	Points
F Card	Final Turn	Over/Under shooting	50
Disqual	ifications		
Card	Disqu	alification	

Murdock, Braden
Kansas State University Polytechnic
1722
Score: 534
Heat: 33
Position: 1

Other	Did Not	0		
	Land	-		
Touchdown	Go-around (own fault)	300		
Downwind	Wide downwind	200		
Disqualifications				
	Downwind	(own fault) Downwind Wide downwind		

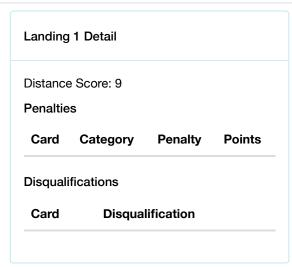
Landing 2	Detail			
Distance S	Score: 34			
Penalties				
Card	Category	Penalty	Points	
Disqualifications				
Card	Disqua	lification		

Hebbard, Cole
Kent State University
1812
Score: 79
Heat: 13
Position: 2



Distance Score: 12 Penalties				
Card	Category	Penalty	Points	
G Card	Touchdown	Ballooning	50	
Disquali	fications			
Card	Disquali	fication		

Legarth, Samuel
Kent State University
1815
Score: 13
Heat: 6
Position: 1



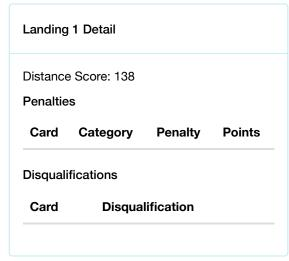
	Points			
Card Category Penalty	Points			
	Points			
Disqualifications	Category Penalty Points			
Disqualifications				
Card Disqualification				

Lorenzon, Victoria Kent State University
Kent State
University
1816
1010
0
Score: 536
Heat: 34
Position: 3
FUSILIUII. 3

Distance Score:					
Penalties					
Card Category Penalty Points					
A Card	Other	Out of Target Box	400		
Disqualifications					
Card Disqualification					

Distance Score: 111 Penalties					
Card Category Penalty Points					
E Card	Base Leg	Irregular pattern	25		
Disqualifications					
Card Disqualification					

Ludwiczak, George
Kent State University
1817
Score: 286
Heat: 27
Position: 4



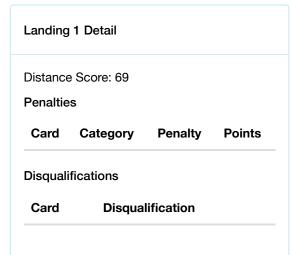
Landing 2 Detail							
Distance Score: 48 Penalties							
Card	Card Category Penalty Points						
G Card	Touchdown	Bouncing	100				
Disqualifi	Disqualifications						
Card	Disqualif	ication					

Hagler, Grant
Kent State University
1826
Score: 114
Heat: 20
Position: 3



Distance	e Score: 38		
Penaltie	s		
Card	Category	Penalty	Points
Disquali	fications		

Argote, Mateo
LeTourneau University
1911
Score: 169
Heat: 28
Position: 1



Landing	g 2 Detail		
Distance Penaltic	e Score: 25		
Card	Category	Penalty	Points
F Card	Final Turn	Over/Under shooting	50
E Card	Base Leg	Irregular pattern	25
Disqua	lifications		
Card	Disqu	alification	

Petry, Brendan
LeTourneau University
1919
Score: 44
Heat: 7
Position: 4

Landing	1 Detail		
Distance	e Score: 3		
Penaltie	s		
Card	Category	Penalty	Points
Disquali	fications		
Card	Disqua	lification	

Landing	2 Detail		
Distance Penaltie	e Score: 41 s		
Card	Category	Penalty	Points
Disquali	fications		
Card	Disqua	lification	

Gasca, Marcelo
LeTourneau University
1920
Score: 450
Heat: 14
Position: 3

Distanc Penalti e	e Score: 86 es		
Card	Category	Penalty	Points
B Card	Landing Roll	Centerline Deviation	25
G Card	Touchdown	Landing off runway centerline	100
Disqual	ifications		
Card	Disqua	lification	

Distanc	e Score: 39		
Penaltie	es		
Card	Category	Penalty	Points
G Card	Final Approach below 100' AGL		200
Disqual	ifications		
Card	Disqua	lification	

Rechtsteiner, Brynn
LeTourneau University
1923
Score: 430
Heat: 21
Position: 2

Distance Score: 30 Penalties Card Category Penalty Points Disqualifications
Card Category Penalty Points
Disqualifications
Card Disqualification

Distance	e Score:		
Penaltie	es		
Card	Category	Penalty	Points
A Card	Other	Out of Target Box	400
Disqual	ifications		
Card	Disau	alification	

Landing 1 Detail					
Distance Score: 98 Penalties					
Card	Category	Penalty	Points		
B Card	Landing Roll	Centerline Deviation	25		
G Card	Touchdown	Ballooning	50		
G Card	Touchdown	Bouncing	100		
G Card	Touchdown	Landing off runway centerline	100		
Disqual	Disqualifications				
Card	Disqua	lification			

Landing 2 Detail					
Distance Score: 71					
Penaltie	Penalties				
Card	Category	Penalty	Points		
	Category	Penalty	Points		
	fications	Penalty	Points		

Bartos, Fabian
Lewis University
2016
Score: 703
Heat: 8
Position: 1

oistance Penaltie	e Score: 53		
Card	Category	Penalty	Points
G Card	Touchdown	Ballooning	50
G Card	Touchdown	Bouncing	100
Disquali	fications		
Card	Disquali	fication	

	g 2 Detail e Score:			
Penalties				
Card	Category	Penalty	Points	
A Card	Other	Out of Target Box	400	
G Card	Touchdown	Bouncing	100	
Disqualifications				
Card Disqualification				

Diaz, Lorenzo
Lewis University
2017
Score: 249
Heat: 22
Position: 3

Landing	1 Detail			
Distance Score: 162 Penalties				
Card	Category	Penalty	Points	
C Card	Climbout	Poor tracking	25	
Disquali	fications			
Card Disqualification				

Landing 2 Detail					
2.01000	Distance Score: 62 Penalties				
Card	Category	Penalty	Points		
Disqualifications					
Card	Card Disqualification				

Engelking, Jacob
Lewis University
2018
Score: 132
Heat: 1
Position: 2

Landing 1 Detail					
Distance Score: 55					
Penaltie	Penalties				
Card	Category	Penalty	Points		
Disqualifications					
Card	Disqualification				

Distance Penaltie	e Score: 52 es		
Card	Category	Penalty	Points
C Card	Climbout	Poor tracking	25
Disquali	fications		
Card	Disqua	alification	

Grear, Christopher
Lewis University
2028
Score: 557
Heat: 15
Position: 4

Landing 1 Detail					
Distance Score:					
Card	Category	Penalty	Points		
A Card	Other	Out of Target Box	400		
Disqualifications					
Card	Disqu	alification			

Landing	2 Detail					
Distance Score: 32						
Penaltie	es					
Card	Category	Penalty	Points			
C Card	Climbout	Poor tracking	25			
G Card	Touchdown	Bouncing	100			
Disqualifications						
Card	Disqual	ification				

Hollo, Matt
Liberty University
2111
Score: 310
Heat: 4
Position: 4
Heat: 4

Landing	1 Detail						
Distance	Distance Score: 52						
Penaltie	Penalties						
Card	Category	Penalty	Points				
Disqualifications							
Card	Card Disqualification						

Distance Score: 58 Penalties				
Card	Category	Penalty	Points	
G Card	Touchdown	Touchdown not in full stall attitude at minimum control airspeed	200	
Disqual	ifications			
Card	Disqua	lification		

Eum, Richard
Liberty University
2113
Score: 149
Heat: 11
Position: 3

Landing	1 Detail		
Distance	Score: 44		
Penalties	\$		
Card	Category	Penalty	Points
Disqualif	ications		
Card	Disqua	lification	

Landing	2 Detail				
Distance Score: 105 Penalties					
Card	Category	Penalty	Points		
Disquali	ifications				
Card Disqualification					

Smith, Olivia
Liberty University
2114
Score: 607
Heat: 32
Position: 2

Landing 1 Detail							
	Distance Score: Penalties						
C	ard	Category	Penalty	Points			
A	ard	Other	Out of Target Box	400			
_	ard	Landing Roll	Centerline Deviation	25			
_	ard	Touchdown	Bouncing	100			
F C	ard	Final Turn	Over/Under shooting	50			
Disqualifications							
C	ard	Disqua	lification				

		Distance Score: 32				
Penaltie	Penalties					
Card	Category	Penalty	Points			

Rogers, Robert
Liberty University
2115
Score: 600
Heat: 25
Position: 1

Landing 1 Detail					
Distance Score:					
Penalties					
Card	Category	Penalty	Points		
A Card	Other	Did Not Land	0		
G Card	Touchdown	Go-around (own fault)	300		
Disquali	ifications				
Card Disqualification					

Distance Score: Penalties					
Card	Category	Penalty	Points		
A Card	Other	Did Not Land	0		
G Card	Touchdown	Go-around (own fault)	300		
Disqualifications					
Card	Disqual	ification			

Thennes, Victor
Liberty University
2118
Score: 694
Heat: 18
Position: 2

Distance Score: 69 Penalties				
Card	Category	Penalty	Points	
G Card	Touchdown	Touchdown not in full stall attitude at minimum control airspeed	200	
Disqual	ifications			
Card	Disqua	lification		

Penaltie	es		
Card	Category	Penalty	Points
G Card	Touchdown	Bouncing	100
G Card	Touchdown	Touchdown not in full stall attitude at minimum control airspeed	200
Disqual	ifications		
Card	Disqua	lification	

Landing 1 Detail					
Distance Score: Penalties					
Card	Category	Penalty	Points		
A Card	Other	Did Not Land	0		
E Card	Base Leg	Too late	400		
G Card	Touchdown	Go-around (own fault)	300		
D Card	Downwind	Wide downwind	200		
Disqual	Disqualifications				
Card	Disqualification				
F Card	Descent to a dangerously low altitude before adding power				

Landing 2 Detail				
Distance Score:				
Penalties				
Card	Category	Penalty	Points	
A Card	Other	Out of Target Box	400	
D Card	Downwind	Wide downwind	200	
Disqual	ifications			
Card Disqualification				

Plutto, Will
Lousiana Tech University
2218
Score: 161
Heat: 24
Position: 1

Landing 1 Detail						
Distance Score: 78 Penalties						
Card	Category	Penalty	Points			
G Card	Touchdown	Ballooning	50			
Disquali	Disqualifications					
Card	Disquali	fication				

Landing	2 Detail			
Distance Penaltie	e Score: 33 s			
Card	Category	Penalty	Points	
Disquali	fications			
Card Disqualification				

Palumbo, Michael
Lousiana Tech University
2219
Score: 388
Heat: 31
Position: 2

Landing	1 Detail		
Distance	e Score: 69		
Penaltie	:S		
Card	Category	Penalty	Points
Disquali	ifications		
	Disqualification		

Distanc Penalti e	e Score: 119		
Card	Category	Penalty	Points
G Card	Touchdown	Touchdown not in full stall attitude at minimum control airspeed	200
Disqual	ifications		
Card	Card Disqualification		

Kelly, Zachary
Lousiana Tech University
2221
Score: 474
Heat: 17
Position: 2

Landing	g 1 Detail			
Distanc Penaltie	e Score: 110			
Card	Category	Penalty	Points	
G Card	Touchdown	Touchdown not in full stall attitude at minimum control airspeed	200	
Disqual	Disqualifications			
Card	Disqua	lification		

Distanc Penalti e	e Score: 64 es		
Card	Category	Penalty	Points
B Card	Landing Roll	Centerline Deviation	25
G Card	Touchdown	Ballooning	50
C Card	Climbout	Poor tracking	25
Disqual	ifications		
Card	Disqua	lification	

Trahan, Dylan
Lousiana Tech University
2222
Score: DQ
Heat: 3
Position: 4

Landing	Landing 1 Detail				
Distance Penaltie					
Card	Category	Penalty	Points		
A Card	Other	Out of Target Box	400		
B Card	Takeoff Roll	Centerline Deviation	25		
Disquali	fications				
Card	Dis	qualification			
G Carc	l Whe	eelbarrow			

Penaltie	e Score: 135 es		
Card	Category	Penalty	Points
E Card	Base Leg	Irregular pattern	25
G Card	Touchdown	Three-point touchdown (tricycle gear aircraft ONLY)	400
Disqual	ifications		
Card	Disqua	lification	

Kreck, Declan
Metropolitan State Univ. of Denver
2311
Score: 127
Heat: 5
Position: 4

Landing	g 1 Detail		
Distanc Penaltie	e Score: 51		
Card	Category	Penalty	Points
F Card	Final Turn	Over/Under shooting	50
Disqual	ifications		
Card Disqualification			
Card	Disqu	ıalification	

Landing	2 Detail		
Distance	e Score: 26		
Penaltie	s		
Card	Category	Penalty	Points
Disquali	fications		
Card	Disqualification		

Taht, Noah
Metropolitan State Univ. of Denver
2312
Score: 805
Heat: 19
Position: 2

Distanc Penalti e	e Score: 64 es		
Card	Category	Penalty	Points
F Card	Final Turn	Over/Under shooting	50
G Card	Touchdown	Touchdown not in full stall attitude at minimum control airspeed	200
Disqual	ifications		
Card	Disqua	lification	

Landing 2 Detail				
Distanc Penaltie	e Score: 141			
Card	Category	Penalty	Points	
G Card	Touchdown	Bouncing	100	
G Card	Touchdown	Touchdown not in full stall attitude at minimum control airspeed	200	
F Card	Final Turn	Over/Under shooting	50	
Disqual	ifications			
Card	Disqua	lification		

Blumenthal, Bennet
Metropolitan State Univ. of Denver
2313
Score: 312
Heat: 12
Position: 3

Distanc Penaltic	e Score: 22 es		
Card	Category	Penalty	Points
F Card	Final Turn	Over/Under shooting	50
F Card	Final Approach to 100' AGL	Addition of power after reduction	200
Disqual	ifications		
Card	Disqu	alification	

Landing	2 Detail		
Distance	e Score: 40		
Penaltie	s		
Card	Category	Penalty	Points
Disquali	fications		
Card Disqualification			

McMinn, Michael
Metropolitan State Univ. of Denver
2315
Score: 595
Heat: 33
Position: 2

Landing 1 Detail					
Distance Penaltic	ee Score: 73				
Card	Category	Penalty	Points		
C Card	Climbout	Poor tracking	25		
F Card	Final Turn	Over/Under shooting	50		
F Card	Final Approach to 100' AGL	Addition of power after reduction	200		
Disqua	lifications				
Card	Disqu	alification			

Distanc Penalti e	e Score: 47 es		
Card	Category	Penalty	Points
F Card	Final Approach to 100' AGL	Addition of power after reduction	200
Disqual	ifications		
Card Disqualification			

Weston, Garrett
Metropolitan State Univ. of Denver
2324
Score: 1800
Heat: 26
Position: 1

Landing 1 Detail				
Distanc Penalti e	e Score:			
	Category	Penalty	Points	
A Card	Other	Did Not Land	0	
F Card	Final Turn	Over/Under shooting	50	
C Card	Turn to Crosswind	Low turn to crosswind	400	
G Card	Touchdown	Go-around (own fault)	300	
Disqual	ifications			
Card	Disqua	lification		

Distanc Penaltie	e Score: es		
Card	Category	Penalty	Points
C Card	Turn to Crosswind	Low turn to crosswind	400
A Card	Other	Out of Target Box	400
F Card	Final Turn	Over/Under shooting	50
G Card	Touchdown	Touchdown not in full stall attitude at minimum control airspeed	200
Disqual	ifications		
Card	Disqua	lification	

Heisel, John
Minnesota State Univ Mankato
2412
Score: 363
Heat: 1
Position: 3

Distanc Penaltie	e Score: 12 es		
Card	Category	Penalty	Points
G Card	Touchdown	Touchdown not in full stall attitude at minimum control airspeed	200
Disqual	ifications		
Card	Disqua	lification	

Distance Score: 101 Penalties				
Points				
ing 50				
Disqualifications				

Capra, Anthony
Minnesota State Univ Mankato
2417
Score: 500
Heat: 8
Position: 4

Penaltie	e Score: 33 es		
Card	Category	Penalty	Points
G Card	Touchdown	Touchdown not in full stall attitude at minimum control airspeed	200
Card	Diegua	lification	

Distanc Penalti e	e Score: 67		
Card	Category	Penalty	Points
G Card	Touchdown	Touchdown not in full stall attitude at minimum control airspeed	200
Disqualifications			
Card	Disqua	lification	

Grimm, Coltin
Minnesota State Univ Mankato
2419
Score: 588
Heat: 29
Position: 4

Landing	1 Detail		
Distance	Score: 30		
Penalties	6		
Card	Category	Penalty	Points
Disqualif	ications		
Card	Disqua	lification	

Landing	g 2 Detail		
Distanc Penaltie	e Score: 158		
Card	Category	Penalty	Points
G Card	Touchdown	Three-point touchdown (tricycle gear aircraft ONLY)	400
Disqualifications			
Card	Disqua	lification	

Vucsko-cameron, Nathan
Minnesota State Univ Mankato
2422
Score: 935
Heat: 22
Position: 2

Landing	g 1 Detail			
Distanc Penaltie	e Score: 35			
Card	Category	Penalty	Points	
E Card	Base Leg	Addition of power after reduction	200	
G Card	Touchdown	Ballooning	50	
F Card	Final Turn	Over/Under shooting	50	
Disqual	Disqualifications			
Card	Disqua	lification		

Landing 2 Detail			
Distance Score: Penalties			
Card	Category	Penalty	Points
A Card	Other	Out of Target Box	400
G Card	Final Approach below 100' AGL	•	200
Disqualifications			
Card	Disqua	lification	

Bragg, David
Minnesota State Univ Mankato
2424
Score: 377
Heat: 15
Position: 1

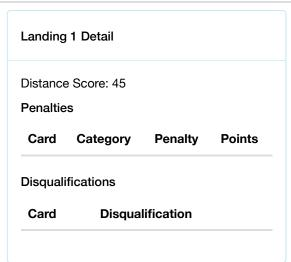
Landing	1 Detail		
Distance Penaltie	e Score: 22		
Card	Category	Penalty	Points
Disquali	fications		
Card	Disqua	lification	

Distanc Penalti e	e Score: 155 es		
Card	Category	Penalty	Points
G Card	Touchdown	Touchdown not in full stall attitude at minimum control airspeed	200
Disqual	ifications		
Card	Disqua	lification	

Robinson, Evan
Oklahoma State University
2510
Score: 101
Heat: 34
Position: 1

Landing 1	Detail		
Distance S	Score: 59		
Penalties			
Card	Category	Penalty	Points
Disqualific	cations		
Card	Disqua	lification	

Distance Penaltie	e Score: 17		
Card	Category	Penalty	Points
E Card	Base Leg	Irregular pattern	25
Disquali	ifications		
Card	Disqua	alification	



Landing	2 Detail		
Distance Penaltie	e Score: 42 s		
Card	Category	Penalty	Points
Disquali	fications		
Card	Disqua	lification	

Austin, Ryan
Oklahoma State University
2519
Score: 512
Heat: 27
Position: 3

Landing	g 1 Detail		
Distanc Penaltie	e Score: 115		
Card	Category	Penalty	Points
F Card	Final Turn	Over/Under shooting	50
G Card	Touchdown	Touchdown not in full stall attitude at minimum control airspeed	200
Disqual	ifications		
Card	Disqua	lification	

Distance S	Score: 47		
Card	Category	Penalty	Points
G Card	Touchdown	Bouncing	100
Disqualifications			
Card	Disqualification		

Reader, Claire
Oklahoma State University
2520
Score: 154
Heat: 6
Position: 2

Landing	1 Detail		
Distance Penaltie	e Score: 45		
Card	Category	Penalty	Points
B Card	Takeoff Roll	Centerline Deviation	25
Disqual	ifications		
Card	Disqu	alification	

Landing	g 2 Detail			
Distance Score: 59 Penalties				
Card	Category	Penalty	Points	
E Card	Base Leg	Constant turn to final	25	
Disqua	Disqualifications			
Card	Disqu	alification		

Sills, AJ
Oklahoma State University
2521
Score: 663
Heat: 13
Position: 1

	1 Detail e Score:		
Penaltie	es		
Card	Category	Penalty	Points
A Card	Other	Did Not Land	0
G Card	Touchdown	Go-around (own fault)	300
Disqual	ifications		
Card	Disqual	ification	

Distanc Penaltic	e Score: 38 es		
Card	Category	Penalty	Points
B Card	Takeoff Roll	Centerline Deviation	25
F Card	Final Approach to 100' AGL	Addition of power after reduction	200
G Card	Touchdown	Landing off runway centerline	100
Disqual	ifications		
Card	Disqual	ification	

Bontrager, Daniel
Polk State College
2613
Score: 750
Heat: 17
Position: 4

Landing	1 Detail		
Distance	e Score:		
Penaltie	es		
Card	Category	Penalty	Points
C Card	Climbout	Poor tracking	25
A Card	Other	Did Not Land	0
G Card	Touchdown	Go-around (own fault)	300
Disqual	ifications		
Card	Disqual	ification	

Distance Penalti e			
Card	Category	Penalty	Points
C Card	Climbout	Poor tracking	25
A Card	Other	Out of Target Box	400
Disquali	ifications		
Card	Disqua	alification	

Main, Ryan
Polk State College
2614
Score: 152
Heat: 3
Position: 2

Landing	1 Detail		
	e Score: 63		
Penaltie	! S		
Card	Category	Penalty	Points
D Card	Downwind	Irregular pattern	25
Disquali	ifications		
Card	Diagua	lification	

Landing	2 Detail				
Distance Score: 39					
Penaltie	es				
Card	Category	Penalty	Points		
D Card	Downwind	Irregular pattern	25		
Disqualifications					
Card	Disgua	lification			

Garmendia, Mikel
Polk State College
2615
Score: 700
Heat: 31
Position: 1

Landing	1 Detail		
Distance Penaltie			
Card	Category	Penalty	Points
A Card	Other	Did Not Land	0
G Card	Touchdown	Go-around (own fault)	300
Disqual	ifications		
Card	Disqual	ification	

Landing 2 Detail				
Distance Penaltic	e Score: es			
Card	Category	Penalty	Points	
A Card	Other	Out of Target Box	400	
Disqua	lifications			
Card	Disqu	alification		

Castellanos, Isaac
Polk State College
2617
Score: 562
Heat: 10
Position: 1

Landing	1 Detail		
Distance Penaltie	e Score: 62 s		
Card	Category	Penalty	Points
C Card	Climbout	Poor tracking	25
Disquali	fications		
Card	Disqua	lification	

	g 2 Detail e Score:		
Card	Category	Penalty	Points
C Card	Climbout	Poor tracking	25
A Card	Other	Out of Target Box	400
F Card	Final Turn	Over/Under shooting	50
Disquali	ifications		
Card	Disqu	alification	

Cody, Pierce
Polk State College
2620
Score: DQ
Heat: 24
Position: 3

Landing 1 Detail				
Distanc Penaltie	e Score: es			
Card	Category	Penalty	Points	
C Card	Climbout	Poor tracking	25	
A Card	Other	Did Not Land	0	
G Card	Touchdown	Go-around (own fault)	300	
F Card	Final Turn	Over/Under shooting	50	
Disqual	ifications			
Card	Disqua	lification		
F Card	l Slips to	lose altitude		

Distance Penaltie:			
Card	Category	Penalty	Points
C Card	Climbout	Poor tracking	25
A Card	Other	Did Not Land	0
G Card	Touchdown	Go-around (own fault)	300
Disquali	fications		
Card	Disqual	lification	
F Card	Slips to	lose altitude	

Doyle, Nathan
Purdue University
2712
Score: 175
Heat: 2
Position: 4

Landing	1 Detail		
Distance	Score: 42		
Penalties	5		
Card	Category	Penalty	Points
Disqualif	ications		
Card	Disqua	lification	

Landing 2	2 Detail		
Distance S	Score: 33		
Card	Category	Penalty	Points
G Card	Touchdown	Bouncing	100
Disqualifications			
Card	Disqualif	ication	

Laehu, Kaden
Purdue University
2715
Score: 261
Heat: 30
Position: 2

Landing	1 Detail		
Distance	e Score: 65		
Penaltie	s		
Card	Category	Penalty	Points
Disquali	fications		
Card	Disqual	lification	

Landing 2 Detail				
Distance Score: 96				
Penaltie	es			
Card	Category	Penalty	Points	
G Card	Touchdown	Ballooning	50	
F Card	Final Turn	Over/Under shooting	50	
Disqual	Disqualifications			
Card	Disqua	lification		

Stache, Henry
Purdue University
2716
Score: 150
Heat: 16
Position: 2

Landing 1	Detail		
Distance :			
Card	Category	Penalty	Points
G Card	Touchdown	Bouncing	100
Disqualifi	cations		
Card	Disqualif	ication	

Landing 2 D	etail		
Distance Sc	ore: 22		
Penalties			
Card Ca	ategory	Penalty	Points
Disqualifica	tions		
Card	Disqual	lification	

Landing 1 Detail

Biewenga, Allison
Purdue University
2717
Score: DQ
Heat: 9
Position: 3

Landing 1 Detail			
Distance Penaltie			
Card	Category	Penalty	Points
A Card	Other	Out of Target Box	400
Disquali	fications		
Card	Disc	qualification	
G Card	Whe	eelbarrow	

2 Detail		
e Score: 95 s		
Category	Penalty	Points
fications		
Disqua	lification	
	e Score: 95 s Category fications	e Score: 95 s Category Penalty

Carroll, Nolan
Purdue University
2725
Score: DQ
Heat: 23
Position: 1

e Score:		
es .		
Category	Penalty	Points
Other	Did Not Land	0
Touchdown	Go-around (own fault)	300
fications		
Disqualifica	ation	
Unsafe, care operation	eless, or haza	rdous
	Other Touchdown fications Disqualifications Unsafe, care	Category Penalty Other Did Not Land Touchdown Go-around (own fault) fications Disqualification Unsafe, careless, or haza

Distance Penaltie	e Score:		
Card	Category	Penalty	Points
A Card	Other	Out of Target Box	400
Disqual	ifications		
Card	Disqua	alification	

Landing 1 Detail

Borden IV, John
San Jose State University
2814
Score: 880
Heat: 4
Position: 2

Landing	1 Detail			
Distance Penaltie				
Card	Category	Penalty	Points	
A Card	Other	Out of Target Box	400	
Disquali	Disqualifications			
Card	Disqu	alification		

Landing	g 2 Detail		
Distance Penaltie	e Score: 80		
Card	Category	Penalty	Points
G Card	Touchdown	Three-point touchdown (tricycle gear aircraft ONLY)	400
Disqual	ifications		
Card	Disqua	lification	

D'Addario, Kade
San Jose State University
2815
Score: 375
Heat: 25
Position: 3

Penaltie	es		
Card	Category	Penalty	Points
A Card	Other	Did Not Land	0
G Card	Touchdown	Go-around (own fault)	300
Disqual	ifications		
Card	Disqual	ification	

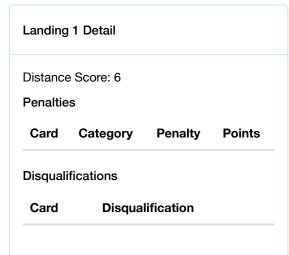
Landing	2 Detail			
Distance Score: 75				
Penaltie	s			
Card	Category	Penalty	Points	
Disqualifications				
Card	Disqualification			

Bendick, Jacob
San Jose State University
2816
Score: 116
Heat: 32
Position: 1



Distance	e Score: 36		
Penaltie	es		
Card	Category	Penalty	Points
Disquali	ifications		
		lification	

Dadoun, Brandan
San Jose State University
2817
Score: 91
Heat: 11
Position: 1



Distanc Penalti e	e Score: 35		
Card	Category	Penalty	Points
F Card	Final Turn	Over/Under shooting	50
Disqual	ifications		
Card	Disqu	alification	

Crockett, Caleb
San Jose State University
2819
Score: DQ
Heat: 18
Position: 4

Landing 1 Detail				
Distance Penaltie				
Card	Category	Penalty	Points	
C Card	Climbout	Poor tracking	25	
A Card	Other	Did Not Land	0	
G Card	Touchdown	Go-around (own fault)	300	
Disqualifications				
Card	Card Disqualification			

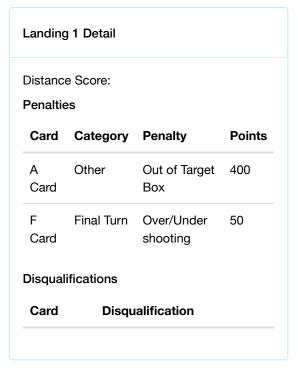
Landing 2 Detail				
Distance Penaltie	e Score: 155			
Card	Category	Penalty	Points	
Disquali	Disqualifications			
Card	Disq	ualification		
G Card	l Porp	Porpoising		

Weber, Braden
Southeastern Oklahoma State Univ
2915
Score: 850
Heat: 21
Position: 4

Landing	1 Detail		
Distance	e Score:		
Penaltie	es		
Card	Category	Penalty	Points
A Card	Other	Out of Target Box	400
Disquali	ifications		
Card	Disqu	alification	

oistanc Penaltie	e Score: es		
Card	Category	Penalty	Points
A Card	Other	Out of Target Box	400
F Card	Final Turn	Over/Under shooting	50
Disqual	ifications		
Card	Disqu	alification	

Kirby, Peyton
Southeastern Oklahoma State Univ
2916
Score: 1125
Heat: 28
Position: 3



Distanc Penaltic	e Score: es		
Card	Category	Penalty	Points
C Card	Climbout	Poor tracking	25
A Card	Other	Out of Target Box	400
G Card	Touchdown	Touchdown not in full stall attitude at minimum control airspeed	200
F Card	Final Turn	Over/Under shooting	50
Disqual	ifications		
Card	Disqua	lification	

Lopez, Nathan
Southeastern Oklahoma State Univ
2917
Score: 310
Heat: 14
Position: 1

Landing	1 Detail		
Distance	e Score: 58		
Penaltie	:S		
Card	Category	Penalty	Points
Disquali	ifications		
		lification	

Distanc Penaltie	e Score: 52 es		
Card	Category	Penalty	Points
G Card	Touchdown	Touchdown not in full stall attitude at minimum control airspeed	200
Disqual	ifications		
Card	Disqua	lification	

Lyons, Kyle
Southeastern Oklahoma State Univ
2918
Score: 494
Heat: 7
Position: 2

Landing	1 Detail		
Distance	e Score: 49		
Penaltie	es		
Card	Category	Penalty	Points
D Card	Downwind	Wide downwind	200
Disqual	ifications		
Card	Disqua	alification	

Distance Penaltie	e Score: 45		
Card	Category	Penalty	Points
D Card	Downwind	Wide downwind	200
Disqual	ifications		
Card	Disqua	alification	

park, Jinseong
Southeastern Oklahoma State Univ
2919
Score: 665
Heat: 35
Position: 1

	g 1 Detail e Score:		
Penaltie	es		
Card	Category	Penalty	Points
G Card	Touchdown	Bouncing	100
A Card	Other	Out of Target Box	400
F Card	Final Turn	Over/Under shooting	50
Disqual	ifications		
Card	Disqua	lification	

Distance Penalti e	e Score: 40		
Card	Category	Penalty	Points
F Card	Final Turn	Over/Under shooting	50
B Card	Landing Roll	Centerline Deviation	25
Disqual	ifications		
Card	Disqu	alification	

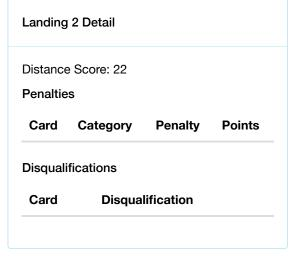
Snodgrass, Dayne
Southern Illinois University
3011
Score: 111
Heat: 8
Position: 3

Landing 1	Detail		
Distance :	Score: 67		
Penalties			
Card	Category	Penalty	Points
Disqualifi	cations		
		lification	

Landing 2	! Detail		
Distance S	Score: 44		
Penalties			
Card	Category	Penalty	Points
Disqualific	cations		
Card	Disqualification		

Anderson, Amelia
Southern Illinois University
3013
Score: 79
Heat: 1
Position: 4





Crider, Derrick
Southern Illinois University
3017
Score: 139
Heat: 29
Position: 2

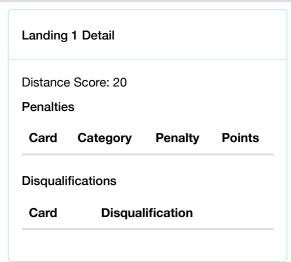
Landing	1 Detail		
Distance Penaltie	e Score: 59 s		
Card	Category	Penalty	Points
Disquali	fications		
Card	Disqua	lification	

Landing	2 Detail		
Distance Penaltie	e Score: 80		
Card	Category	Penalty	Points
Disquali	ifications		
	Disqualification		

Skubisz, Krzysztof
Southern Illinois University
3024
Score: 64
Heat: 15
Position: 2

Landing	1 Detail		
Distance	Score: 56		
Penaltie	s		
Card	Category	Penalty	Points
Disquali	fications		
	Disqua		

Landing	2 Detail		
Distance	e Score: 8		
Penaltie	es		
Card	Category	Penalty	Points
Disquali	fications		
Card	Disqua	Disqualification	



Landing 2 Detail					
Distance Score: 48 Penalties					
Card	Category	Penalty	Points		
Disqualifications					
Card Disqualification					

Parenti, Dominic
The Ohio State University
3111
Score: 182
Heat: 20
Position: 1

Landing 1 Detail				
Distance Score: 27 Penalties				
Card	Category	Penalty	Points	
E Card	Base Leg	Irregular pattern	25	
Disqualifications				
Card	Card Disqualification			

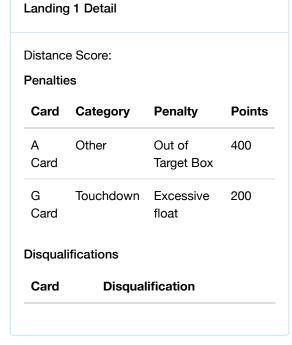
Landing 2 Detail				
Distance Score: 80 Penalties				
Card	Category	Penalty	Points	
G Card	Touchdown	Ballooning	50	
Disqualifications				
Card	Card Disqualification			

Sterling, Mike
The Ohio State University
3112
Score: 272
Heat: 27
Position: 2

Landing	1 Detail		
Distance	Score: 48		
Penaltie	s		
Card	Category	Penalty	Points
Disquali	fications		
Card Disqualification			

Distance Penaltie	e Score: 24			
Card	Category	Penalty	Points	
G Card	Touchdown	Excessive float	200	
Disqualifications				
Card	d Disqualification			

Wilson, Isabelle
The Ohio State University
3113
Score: 611
Heat: 34
Position: 4



Landing 2 Detail					
Distance Score: 11					
Penalties					
Card	Category	Penalty	Points		
Disqualifications					
Card Disqualification					

Pattan, Noah
The Ohio State University
3115
Score: 263
Heat: 6
Position: 3

Landing 1 Detail					
Distance Score: 28					
Penaltie	Penalties				
Card	Category	Penalty	Points		
Disqualifications					
Card	Disqualification				

Distanc Penalti e	e Score: 35 es		
Card	Category	Penalty	Points
G Card	Touchdown	Touchdown not in full stall attitude at minimum control airspeed	200
Disqual	ifications		
Card	Disqua	lification	

Du, Chris
The Ohio State University
3117
Score: 61
Heat: 13
Position: 4

Landing 1	1 Detail		
Distance	Score: 22		
Penalties	i		
Card	Category	Penalty	Points
Disqualifi	ications		
	Diagnos	lification	

Distance Score: 39 Penalties	Landing	g 2 Detail		
· onanioo				
	renance			
Card Category Penalty Points	Card	Category	Penalty	Points
Disqualifications	Dioqua.	noutions		
·		Card Disqualification		

Contestant

Hogenson, David
United States Air Force Academy
3211
Score: 105
Heat: 16
Position: 3



Landing	2 Detail		
Distance Penaltie	e Score: 50		
Card	Category	Penalty	Points
Disquali	fications		
Card	Disqua	lification	

Anderson, Trevor

United States Air
Force Academy

3212

Score: 50

Heat: 23

Position: 4

Landing 1 Detail

Distance Score: 38

Penalties

Card Category Penalty Points

Disqualifications

Card Disqualification

Distance Score: 12
Penalties
Card Category Penalty Points
Disqualifications
Card Disqualification

Stenslie, Jacob

United States Air
Force Academy

3213

Score: 85

Heat: 30

Position: 3

Landing 1 Detail

Distance Score: 42

Penalties

Card Category Penalty Points

Disqualifications

Card Disqualification

Landing 2 Detail

Distance Score: 43

Penalties

Card Category Penalty Points

Disqualifications

Card Disqualification

Contestant

Stine, Caden

United States Air
Force Academy

3217

Score: 71

Heat: 2

Position: 1

Landing 1 Detail

Distance Score: 38

Penalties

Card Category Penalty Points

Disqualifications

Card Disqualification

Distance Score: 33
Penalties

Card Category Penalty Points

Disqualifications

Card Disqualification

Scatena, James
United States Air
Force Academy
3228
Score: 57
Heat: 9
Position: 2

Landing 1 Detail

Distance Score: 16

Penalties

Card Category Penalty Points

Disqualifications

Card Disqualification

Distance Score: 41
Penalties
Card Category Penalty Points
Disqualifications
Card Disqualification

Cochran, Logan
University of Central Missouri
3511
Score: 668
Heat: 7
Position: 3

Landing	g 1 Detail		
Distance Penaltie	e Score: 49		
Card	Category	Penalty	Points
G Card	Touchdown	Ballooning	50
D Card	Downwind	Wide downwind	200
Disqual	ifications		
Card	Disqua	lification	

Distanc Penaltie	e Score: 69 es		
Card	Category	Penalty	Points
G Card	Touchdown	Bouncing	100
D Card	Downwind	Wide downwind	200
Disqual	ifications		
Card	Disqual	lification	

Huesgen, Nathan
University of Central Missouri
3517
Score: 900
Heat: 14
Position: 4

Distanc	g 1 Detail e Score:		
Penaltie Card	es Category	Penalty	Points
A Card	Other	Out of Target Box	400
G Card	Touchdown	Ballooning	50
Disqual	ifications		
Card	Disqua	lification	

Distanc Penaltie	e Score: es		
Card	Category	Penalty	Points
A Card	Other	Out of Target Box	400
F Card	Final Turn	Over/Under shooting	50
Disqual	ifications		
Card	Disqu	alification	

Landing 1 Detail

Stogsdill, Heather
University of Central Missouri
3518
Score: 841
Heat: 21
Position: 1

Landing	1 Detail		
Distance Penaltie	Score: 191		
Card	Category	Penalty	Points
G Card	Touchdown	Ballooning	50
Disquali	fications		
Card	Disquali	fication	

Landing	g 2 Detail		
Distanc Penaltie	e Score: es		
Card	Category	Penalty	Points
A Card	Other	Out of Target Box	400
G Card	Touchdown	Touchdown not in full stall attitude at minimum control airspeed	200
Disqual	lifications		
Card	Disqua	lification	

Stine, Tyler
University of Central Missouri
3520
Score: 827
Heat: 28
Position: 2

Card	Category	Penalty	Points
C Card	Climbout	Poor tracking	25
A Card	Other	Out of Target Box	400
G Card	Final Approach below 100' AGL	Addition of power after reduction	200

Distance Penaltie	e Score: 77		
Card		Penalty	Points
C Card	Climbout	Poor tracking	25
G Card	Touchdown	Bouncing	100
Disqual	ifications		
Card	Disqual	ification	

Hess, Reagan
University of Central Missouri
3522
Score: 1075
Heat: 35
Position: 3
Position: 3

Landing	g 1 Detail		
Distance	e Score:		
Penaltie	es		
Card	Category	Penalty	Points
C Card	Climbout	Poor tracking	25
F Card	Final Turn	Over/Under shooting	50
A Card	Other	Out of Target Box	400
Disqual	ifications		
Card	Disqu	alification	

Penaltie	e Score: es		
Card	Category	Penalty	Points
A Card	Other	Out of Target Box	400
G Card	Touchdown	Touchdown not in full stall attitude at minimum control airspeed	200
Disqual	ifications		

Corey, Jonathan
University of Nebraska - Omaha
3611
Score: 46
Heat: 23
Position: 2

Landing	1 Detail		
Distance	e Score: 14		
Penaltie	es		
Card	Category	Penalty	Points
Disquali	fications		
Card	Disqua	lification	

Distance Score: 32 Penalties
Card Category Penalty Points

Contestant

Pehrson, Hunter
University of Nebraska - Omaha
3613
Score: 225
Heat: 9
Position: 4

Landing	1 Detail		
Distance	e Score: 90		
Penaltie	:S		
Card	Category	Penalty	Points
Disquali	fications		

Landing 2	2 Detail		
Distance Penalties	Score: 35		
Card	Category	Penalty	Points
G Card	Touchdown	Bouncing	100
Disqualifi	cations		
Card	Card Disqualification		

Craft, Tyler

University of Nebraska - Omaha

3614

Score: 415

Heat: 30

Position: 4

Landing 1 Detail Distance Score: **Penalties** Card Category **Penalty Points** Α Other Out of 400 Card Target Box Disqualifications Disqualification Card

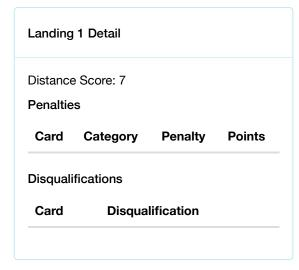
Distance Score: 15
Penalties

Card Category Penalty Points

Disqualifications

Card Disqualification

Brennan, Owen
University of Nebraska - Omaha
3620
Score: 66
Heat: 2
Position: 3



Distance	e Score: 9		
Penaltie	es		
Card	Category	Penalty	Points
G Card	Touchdown	Ballooning	50
Disquali	ifications		
Card	Disquali	fication	

University of Nebraska - Omaha 3622 Score: 91 Heat: 16 Position: 1
Score: 91 Heat: 16
Heat: 16
Position: 1

Landing	g 1 Detail		
Distance Penaltie	e Score: 32		
Card	Category	Penalty	Points
F Card	Final Turn	Over/Under shooting	50
Disqual	ifications		
Card	Disqu	alification	

Landing	2 Detail		
Distance	e Score: 9		
Penaltie	s		
Card	Category	Penalty	Points
Disquali	fications		
Card	Disqualification		

Wells, Carson
University of North Dakota
3711
Score: 128
Heat: 17
Position: 1

Landing	1 Detail		
Distance Penaltie	e Score: 23 s		
Card	Category	Penalty	Points
G Card	Touchdown	Ballooning	50
Disquali	fications		
Card	Disquali	fication	

	g 2 Detail		
Distanc	e Score: 55		
Penaltie	es		
Card	Category	Penalty	Points
Caru	outogo.,	· ondity	
	ifications	· onary	

Nahin, Blake
University of North Dakota
3713
Score: 410
Heat: 24
Position: 2

Penaltie	e Score: 82 es		
Card	Category	Penalty	Points
G Card	Touchdown	Touchdown not in full stall attitude at minimum control airspeed	200
Card	D'	lification	

Distance S	Score: 128		
Penalties			
Card	Category	Penalty	Points

Schwartz, Aaron
University of North Dakota
3714
Score: 114
Heat: 10
Position: 4

Landing	1 Detail		
Distance Penaltie	e Score: 38 s		
Card	Category	Penalty	Points
Disquali	fications		
Card	Disqua	lification	

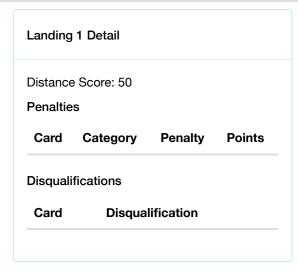
Distance Penaltie	e Score: 26		
Card	Category	Penalty	Points
G Card	Touchdown	Ballooning	50
Disquali	fications		
Card	Disquali	fication	

Sussenbach, Jebadiah
University of North Dakota
3720
Score: 294
Heat: 31
Position: 4

Landing	g 1 Detail		
Distanc Penaltie	e Score: 32 es		
Card	Category	Penalty	Points
G Card	Touchdown	Touchdown not in full stall attitude at minimum control airspeed	200
Disqual	ifications		
Card	Disqua	lification	

Distance	Score: 62		
Penaltie	s		
Card	Category	Penalty	Points
Disqualit Card	fications Disqua	lification	

Cleveland, Matthew	
University of North Dakota	
3722	
Score: 58	
Heat: 3	
Position: 3	



Landing	2 Detail		
Distance Penaltie	e Score: 8		
Card	Category	Penalty	Points
Disquali	fications		
Card	Disqua	lification	

Nelson, Brandon
Utah State University
3812
Score: 1213
Heat: 3
Position: 1

Distanc Penaltie	e Score:		
Card	Category	Penalty	Points
A Card	Other	Out of Target Box	400
E Card	Base Leg	Irregular pattern	25
G Card	Final Approach below 100' AGL	Addition of power after reduction	200
G Card	Touchdown	Touchdown not in full stall attitude at minimum control airspeed	200
F Card	Final Turn	Over/Under shooting	50
Disqual	ifications		
Card	Disgua	lification	

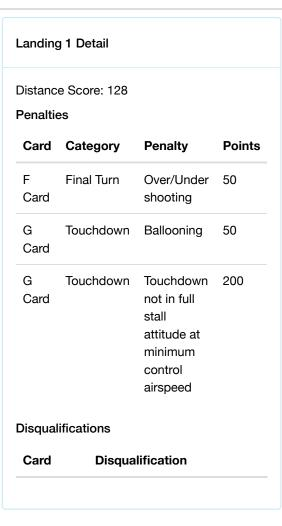
Distanc Penaltie	e Score: 38 es		
Card	Category	Penalty	Points
G Card	Final Approach below 100' AGL	Addition of power after reduction	200
E Card	Base Leg	Irregular pattern	25
B Card	Takeoff Roll	Centerline Deviation	25
F Card	Final Turn	Over/Under shooting	50
Disqual	ifications		
Card	Disqu	alification	

Hunter, Christopher
Utah State University
3814
Score: 730
Heat: 31
Position: 3

Distance Score:				
Card	Category	Penalty	Points	
A Card	Other	Did Not Land	0	
G Card	Touchdown	Go-around (own fault)	300	
F Card	Final Turn	Over/Under shooting	50	
Disqualifications				
Card	Disqua	lification		

Card	Category	Penalty	Points
G Card	Touchdown	Touchdown not in full stall attitude at minimum control airspeed	200
F Card	Final Turn	Over/Under shooting	50

Dunn, Michael
Utah State University
3817
Score: 498
Heat: 10
Position: 2



Distance			
Penalties	Score: 70		
Card	Category	Penalty	Points
Disqualifi	ications		
Card	Disqua	lification	

Barrus, Jared
Utah State University
3818
Score: 1205
Heat: 24
Position: 4

Landing 1 Detail Distance Score: 105				
Penaltie				
Card	Category	Penalty	Points	
C Card	Climbout	Poor tracking	25	
G Card	Touchdown	Three-point touchdown (tricycle gear aircraft ONLY)	400	
F Card	Final Approach to 100' AGL	Addition of power after reduction	200	
Disqual	lifications			
Card	Disqua	lification		

Distanc Penalti e	e Score: 75 es		
Card	Category	Penalty	Points
G Card	Touchdown	Three-point touchdown (tricycle gear aircraft ONLY)	400
Disqual	ifications		
Card	Disqua	lification	

Rose, Richard
Utah State University
3820
Score: 800
Heat: 17
Position: 3

Distance Penaltie	e Score: es		
Card	Category	Penalty	Points
C Card	Climbout	Poor tracking	25
A Card	Other	Did Not Land	0
G Card	Touchdown	Go-around (own fault)	300
Disqual	ifications		
Card	Disqual	ification	

Score: Category				
Category				
	Penalty	Points		
Climbout	Poor tracking	25		
Other	Out of Target Box	400		
Touchdown	Ballooning	50		
Disqualifications				
Disqual	ification			
	Touchdown	Target Box Touchdown Ballooning		

Serra, Antonino
Western Michigan University
3912
Score: 173
Heat: 20
Position: 2

Landing 1	Detail		
Distance S	000.0		
Card	Category	Penalty	Points
G Card	Touchdown	Bouncing	100
Disqualifi	cations		
Card	Disqualification		

Landing 2	. Detail			
Distance S	Score: 51			
Card	Category	Penalty	Points	
Disqualific	cations			
Card	Disqual	Disqualification		

Contestant

Bernin, Jessica

Western
Michigan
University

3913

Score: 78

Heat: 13

Position: 3

Distance Score: 36
Penalties

Card Category Penalty Points

Disqualifications

Card Disqualification

Distance Score: 42
Penalties

Card Category Penalty Points

Disqualifications

Card Disqualification

Albrecht, Kyle

Western
Michigan
University

3915

Score: 182

Heat: 6

Position: 4

Landing 1 Detail

Distance Score: 38

Penalties

Card Category Penalty Points

Disqualifications

Card Disqualification

Landing 2 Detail

Distance Score: 44

Penalties

Card Category Penalty Points

G Card Touchdown Bouncing 100

Disqualifications

Card Disqualification

Hoyle, Evan

Western
Michigan
University

3916

Score: 53

Heat: 34

Position: 2

Landing 1 Detail

Distance Score: 21

Penalties

Card Category Penalty Points

Disqualifications

Card Disqualification

Landing 2 Detail

Distance Score: 32

Penalties

Card Category Penalty Points

Disqualifications

Card Disqualification

Peterson, Carter
Western Michigan University
3918
Score: 191
Heat: 27
Position: 1



Landing 2 Detail						
Distance Penaltie	e Score: 94 s					
Card	Category	Penalty	Points			
G Card	Touchdown	Ballooning	50			
Disquali	fications					
Card	Disqualification					