National SAFECON 2024

Power-Off Approach & Landing Detailed Results

Contestant

Gronewoller, Patrick	Landing 1 De	etail		
Aims Community College				
1011	Distance Sco Penalties	ore: 84		
Score: 834	Card	Category	Penalty	Points
Heat: 27	G Card	Touchdown	Go-around (own fault)	300
Position: 3	Disqualification	ons		
	Card	Disqu	alification	

Landing 2 D	etail		
Distance Sc Penalties	ore:		
Card	Category	Penalty	Points
F Card	Final Turn	Over/Under shooting	50
A Card	Other	Out of Target Box	400
Disqualificat	lions		
Card	Dica	ualification	

Lang, Ryan
Aims Community College
1012
Score: 922
Heat: 35
Position: 1

Landing 1	Detail		
Distance Penalties	Score: 124		
Card	Category	Penalty	Point
G Card	Final Approach below 100' AGL	Addition of power after reduction	200
G Card	Touchdown	Dragging	200
Disqualific	cations		
Card	Disqualification		

Landing 2	Detail					
Distance Penalties	Score: 173					
Card	Category	Penalty	Points			
C Card	Climbout	Poor tracking	25			
F Card	Final Approach to 100' AGL	Addition of power after reduction	200			
G Card	Final Approach below 100' AGL	Addition of power after reduction	200			
Disqualifications						
Card	Disgualification					

Ellis, Dalton
Aims Community College
1013
Score: 635
Heat: 3
Position: 2

Distance Sc Penalties	ore:		
Card	Category	Penalty	Points
G Card	Touchdown	Excessive float	200
G Card	Touchdown	Go-around (own fault)	300
F Card	Final Turn	Over/Under shooting	50
A Card	Other	Did Not Land	0
Disqualificat	iono		

Landing 2 Detail					
Distance Sc Penalties	ore: 35				
Card	Category	Penalty	Points		
F Card	Final Turn	Over/Under shooting	50		
Disqualificat	ions				
Card	Disq	ualification			

Gross, Stephen
Aims Community College
1015
Score: 700
Heat: 11
Position: 1

Landing 1 D	etail				
Distance Sc Penalties	pre:				
Card	Category	Penalty	Points		
G Card	Touchdown	Go-around (own fault)	300		
A Card	Other	Did Not Land	0		
Disqualificat	ions				
Card Disgualification					

Landing 2 Deta	il					
Distance Score Penalties						
Card	Category	Penalty	Points			
A Card	Other	Out of Target Box	400			
Disqualifications						
Card	Card Disqualification					

Slater, Greenley	Landing 1 De	Landing 1 Detail			
Aims Community College	Distance Sco	ore:			Distance Score
Score: 667	Penalties Card	Category	Penalty	Points	Penalties Card
Heat: 19	F Card	Final Turn	Over/Under shooting	50	F Card
Position: 4	G Card	Touchdown	Go-around (own fault)	300	G Card
	A Card	Other	Did Not Land	0	Disqualification
Disqualifications					Card
	Card	Disqu	alification		

anding 2 D	etail		
Distance Sc Penalties	ore: 67		
Card	Category	Penalty	Points
F Card	Final Turn	Over/Under shooting	50
G Card	Touchdown	Excessive float	200
Disqualificat	ions		
Card	Disqu	alification	

Landing 2 Detail

Distance Score: 52 Penalties Card

G Card

C Card

Disqualifications Card

Category

Touchdown

Climbout

Disqualification

Hopkins, Christopher
Auburn University
1110
Score: 577
Heat: 38
Position: 2

istance Sci	ore:		
enalties			
Card	Category	Penalty	Points
G Card	Touchdown	Go-around (own fault)	300
A Card	Other	Did Not Land	0
Disqualificat			

Colliau, Riley	Landing 1 Det	ail		
Auburn University	Distance Scor	a: 07		
1113	Penalties	e. 97		
Score: 376	Card	Category	Penalty	Points
Heat: 30	F Card	Final Turn	Over/Under shooting	50
Position: 1	G Card	Touchdown	Bouncing	100
	Disqualificatio	ns		
	Card	Disquali	fication	

Landing 2 De	etail			
Distance Sco	ore: 129			
Penalties				
Card	Category	Penalty	Points	
Disqualificati	ons			
	Disqualifi	action		

Penalty

Excessive float

Poor tracking

Points

200

25



Distance Sci	ore:		
Penalties			
Card	Category	Penalty	Points
G Card	Touchdown	Go-around (own fault)	300
A Card	Other	Did Not Land	0
C Card	Climbout	Poor tracking	25
Disqualificat	ions		
Card	Disqu	alification	

Landing 2 [Detail		
Distance So	core:		
Penalties			
Card	Category	Penalty	Points
G Card	Touchdown	Bouncing	100
G Card	Touchdown	Landing off runway centerline	100
A Card	Other	Out of Target Box	400
C Card	Climbout	Poor tracking	25
Disqualifica	tions		
Card	Dis	qualification	

Anderson, Dylan	Landing 1 D	etail			Landing 2 De	ətail		
Auburn University	Distance Sco	ere: 96			Distance Sco			
1119	Penalties	JIE. 00			Penalties	ле.		
Score: 486	Card	Category	Penalty	Points	Card	Category	Penalty	Points
Heat: 14	G Card	Touchdown	Bouncing	100	G Card	Touchdown	Go-around (own fault)	300
	GCaru	Touchdown	Bouncing	100				
Position: 3	Disqualificati	ions			A Card	Other	Did Not Land	0
	Card	Disqualifica	tion		Disqualificati	ons		
					Card	Disqu	alification	
Russo, Luke								
	Landing 1 De	etail			Landing 2 De	etail		
Auburn University	Distance Sco	ore: 69			Distance Sco	ore: 52		
1126	Penalties				Penalties			
Score: 121	Card	Category	Penalty	Points	Card	Category	Penalty	Points
Heat: 7	Disqualificati	ions			Disqualificati	ons		
Position: 4	Card	Disqualifica	tion		Card		alification	
		Disqualitica				Disqu		
Dodge, Benjamin	Landing 1 D	etail			Landing 2 De	etail		
Bowling Green State								
University	Distance Sco	ore: 80			Distance Sco	ore:		
	Penalties				Penalties			
1211						Catagons		
1211 Score: 530	Card	Category	Penalty	Points	Card	Category	Penalty	Points

A Card

Card

Disqualifications

Other

Johnson, Aden Bowling Green State University 1218 Score: 612 Heat: 34 Position: 3

Position: 4

Landing 1 D	etail		
Distance Sc Penalties	pre:		
Card	Category	Penalty	Points
C Card	Climbout	Poor tracking	25
G Card	Touchdown	Go-around (own fault)	300
A Card	Other	Did Not Land	0
D Card	Downwind	Wide downwind	200

Landing 2 Deta	ail		
Distance Score Penalties			
Card	Category	Penalty	Points
C Card	Climbout	Poor tracking	25
Disqualification	IS		
Card	Disqualif	ication	

Out of Target Box

Disqualification

400

Card

Card

Disqualification

Disqualification

Morrison, Lorance	Landing 1 Deta	ail		
Bowling Green State University	Distance Score	ə: 22		
1220	Penalties			
Score: 162	Card	Category	Penalty	Points
Heat: 10	Disqualification			
Position: 2	Card	Disqualific	cation	

anding 2 D	etail		
Distance Sc Penalties	ore: 65		
Card	Category	Penalty	Points
F Card	Final Turn	Over/Under shooting	50
C Card	Climbout	Poor tracking	25
Disqualificat	ions		
Card	Dieg	ualification	

Zahradka, Owen	Landing 1 De	etail		
Bowling Green State University	Distance Sco	re:		
1223	Penalties			
Score: 380	Card	Category	Penalty	Points
	G Card	Touchdown	Go-around (own fault)	300
Heat: 2			, ,	
Position: 1	A Card	Other	Did Not Land	0
	Disqualificati	ons		
	Card	Disqu	alification	

anding 2 D	ətail		
Distance Sco	ore: 80		
Penalties			
Card	Category	Penalty	Points
Disqualificati	ons		
		ation	

King, Cori	
Bowling Green State University	
1228	
Score: 875	
Heat: 18	
Position: 3	

Distance Sco	re:		
Penalties			
Card	Category	Penalty	Points
F Card	Final Turn	Over/Under shooting	50
A Card	Other	Out of Target Box	400
C Card	Climbout	Poor tracking	25

Landing 2 Det	tail		
Distance Scor	e:		
Card	Category	Penalty	Points
A Card	Other	Out of Target Box	400
Disqualificatio	ns		
Card	Discur	alification	



Landing 1 D	etail		
Distance Sco	ore:		
Penalties			
Card	Category	Penalty	Points
F Card	Final Turn	Over/Under shooting	50
A Card	Other	Out of Target Box	400
Disqualificati	ions		
Card	Disa	ualification	

	Penalty	Points	
isqualification	ı		
is	squalificatior	squalification	squalification

Rempe, Luke	Landing 1 De	etail			Landing 2 Det	ail	
Bridgewater State University	Distance Or				Distance Occa		
1315	Distance Sco Penalties	ore:			Distance Scor Penalties	e:	
Score: 850	Card	Category	Penalty	Points	Card	Category	Pe
Heat: 17	F Card	Final Turn	Over/Under shooting	50	A Card	Other	Ou
Position: 2	A Card	Other	Out of Target Box	400	Disqualificatio	ns	
	Disqualificati	ons			Card	Disqu	alificatio
	Card	Disq	ualification				

Landing 2 Deta	nil		
Distance Score Penalties Card	category	Penalty	Points
A Card	Other	Out of Target Box	400
Disqualification	IS		
Card	Disqua	lification	

Parker, Evan
Bridgewater State University
1316
Score: 463
Heat: 25
Position: 2

ail		
e: 192		
Category	Penalty	Points
ns		
Disqualific	cation	
•	e: 192 Category	e: 192 Category Penalty

Landing 2 De	tail		
5			
Distance Sco	re: 71		
Penalties			
Card	Category	Penalty	Points
	Touchdown	Excessive float	200
G Card			
G Card Disqualificatio	ons		

Davis, Joseph
Bridgewater State University
1322
Score: 958
Heat: 9
Position: 3

Distance Sco	ore:		
Penalties			
Card	Category	Penalty	Points
G Card	Touchdown	Excessive float	200
F Card	Final Turn	Over/Under shooting	50
A Card	Other	Out of Target Box	400

Landing 2 D	etail		
Distance Sc Penalties	ore: 58		
Card	Category	Penalty	Points
G Card	Touchdown	Excessive float	200
F Card	Final Turn	Over/Under shooting	50
Disqualificat	ions		
Card	Disqu	alification	

Canali, Aaron
Bridgewater State University
1325
Score: 434
Heat: 1
Position: 4

istance Scor	re: 132		
enalties			
Card	Category	Penalty	Points
C Card	Climbout	Poor tracking	25
Disqualificatio	ns		

Landing 2 De	tail		
Distance Sco Penalties	re: 52		
Card	Category	Penalty	Points
G Card	Touchdown	Excessive float	200
C Card	Climbout	Poor tracking	25
Disqualificatio	ons		
Card	Disqualif	ication	

Yamaguchi, Brycen	Landing 1 D	etail			Landing
California Aeronautical University	Distance Sc	ore:			Distanc
1411	Penalties				Penaltie
Score: 600	Card	Category	Penalty	Points	Card
	G Card	Touchdown	Go-around (own fault)	300	G Car
Heat: 16			. ,		
Position: 1	A Card	Other	Did Not Land	0	A Card
	Disqualificat	ions			Disqual
	Card	Disqu	alification		Card

Albers, Aiden
California Aeronautical University
1414
Score: 824
Heat: 38
Position: 3

0	etail		
istance Sc	ore:		
enalties			
Card	Category	Penalty	Points
G Card	Touchdown	Go-around (own fault)	300
A Card	Other	Did Not Land	0
lisqualificat	ions		

anding 2 D	etail		
oistance Sc Penalties	ore:		
Card	Category	Penalty	Points
G Card	Touchdown	Go-around (own fault)	300
A Card	Other	Did Not Land	0
isqualificat	lions		
Card	Diegu	alification	

Penalties	Score: 74		
Card	Category	Penalty	Points
B Card	Takeoff Roll	Improper Crosswind Technique	50
F Card	Final Approach to 100' AGL	Addition of power after reduction	200
G Card	Final Approach below 100' AGL	Addition of power after reduction	200
G Card	Touchdown	Excessive float	200
Disqualific			200
Card	Disgualification		



Distance Score:			
Penalties			
Card	Category	Penalty	Points
A Card	Other	Out of Target Box	400

Landing 2 Deta	il		
Distance Score Penalties	:		
Card	Category	Penalty	Points
A Card	Other	Out of Target Box	400
Disqualification	s		
Card	Disqua	lification	

Louis, Jacaree
California Aeronautical University
1426
Score: 900
Heat: 32
Position: 3

Distance Sc Penalties	ore:		
Card	Category	Penalty	Points
F Card	Final Turn	Over/Under shooting	50
G Card	Touchdown	Go-around (own fault)	300
A Card	Other	Did Not Land	0
Disqualificat	ions		
Card	Disqu	alification	

Landing 2 [Detail		
Distance So Penalties	core:		
Card	Category	Penalty	Points
F Card	Final Turn	Over/Under shooting	50
G Card	Touchdown	Landing off runway centerline	100
A Card	Other	Out of Target Box	400
Disqualifica	ations		
Card	Dis	qualification	

Coffia, Savannah	Landing 1 De	etail			Landing 2 Deta
California Aeronautical University	Distance Sco	ore:			Distance Score
1429	Penalties				Penalties
Score: 649	Card	Category	Penalty	Points	Card
	A Card	Other	Out of Target Box	400	Disgualification
Heat: 40	F Card	Final Turn	Over/Under shooting	50	Disqualification
Position: 2	1 ouru		over onder shooling	00	Card
	Disqualificati	ions			
	Card	Disq	ualification		

Clidites		0-4	Develte	Points
Donaltica	enalties			

Koch, Garrett
Embry Riddle Aero. Univ Daytona
1511
Score: 1027
Heat: 14
Position: 1

Distance S Penalties	icore:		
Card	Category	Penalty	Points
G Card	Final Approach below 100' AGL	Diving for the line	400
G Card	Touchdown	Excessive float	200
A Card	Other	Out of Target Box	400
Disqualifica	ations		
Card	Disgualification		

Landing 2 De	ətail		
Distance Sco	ore: 27		
Penalties			
Card	Category	Penalty	Points
Disqualificati	ons		
	Disqualifica	ation	

Sparks, Jacob	Land
Embry Riddle Aero. Univ Daytona	Dista
1512	Pena
Score: 42	Ca
Heat: 6	Disq
Position: 2	Ca

Linney, Garrett

Distance Sco	ore: 17		
Penalties			
Card	Category	Penalty	Points
Disqualificati	ons		

Disqualifications	
Card	Disqualification
Landing 2 Detail	
Distance Score: 11 Penalties	

Landing 2 Detail

Distance Score: 25 Penalties Card

Category

g 1 Detail		
e Score: 61		
es		
Category	Penalty	Points
d Touchdown	Bouncing	100
lifications		
Disqualif	ication	
	e Score: 61 es Category d Touchdown iffications	e Score: 61 es Category Penalty d Touchdown Bouncing

Landing 2 De	tail		
Distance Sco Penalties	re: 11		
Penallies			
Card	Category	Penalty	Points
Disqualificatio	ons		
	Disqualific	ation	

Penalty

Points

Karanikolas, William	Landing 1 Detail			
Embry Riddle Aero. Univ Daytona	Distance Score: 2	26		
1523	Penalties			
Score: 186	Card	Category	Penalty	Points
Heat: 30	Disqualifications			
Position: 3	Card	Disqualification		

Landing 2 Det	ail		
Distance Scor Penalties	e: 110		
Card	Category	Penalty	Points
F Card	Final Turn	Over/Under shooting	50
Disqualification	ns		
Card	Disqu	alification	

Faught, Connor	Landing 1 Detail Landing 2 Detail
Embry Riddle Aero. Univ Daytona	Distance Score: 38 Distance Score: 168
1525	Penalties Penalties
Score: 406	Card Category Penalty Points
Heat: 22	F Card Final Approach to 100' AGL Addition of power after reduction 200 Disqualifications
Position: 3	Disqualifications Card Disqualification
	Card Disqualification
Francis, Brianna	Landing 1 Detail Landing 2 Detail
Embry Riddle Aero. Univ Prescott	Distance Score: Distance Score: 50
1615	Penalties Penalties
Score: 750	Card Category Penalty Points Card Category Penalty Points
Heat: 10	G Card Final Approach below 100' AGL Adding flaps below 100' AGL 400 Disqualifications
Position: 3	G Card Touchdown Go-around (own fault) 300 Card Disqualification
	A Card Other Did Not Land 0
	Disqualifications
	Card Disqualification
Hemmerlein, Eli	Landing 1 Detail Landing 2 Detail
Embry Riddle Aero. Univ Prescott	Distance Score: 19 Distance Score: 48
1618	Penalties Penalties
Score: 67	Card Category Penalty Points Card Category Penalty Points
Heat: 26	Disqualifications Disqualifications
	Card Disqualification Card Disqualification
Position: 1	
Neighbors, Kyle	Landing 1 Detail Landing 2 Detail
Embry Riddle Aero. Univ Prescott	Distance Score: 18 Distance Score: 18
	Distance Score: 18 Distance Score: 18 Penalties Penalties
1619	Card Category Penalty Points Card Category Penalty Points
Score: 86	Disqualifications F Card Final Turn Over/Under shooting 50
Heat: 18	Card Disqualification Disqualification
Position: 2	· · · · · · · · · · · · · · · · · · ·

Card Disqualification

Sornoza, Zachary	Landing	1 Detail		
Embry Riddle Aero. Univ Prescott	Distance	Score: 112		
1628	Penalties			
Score: 1016	Card	Category	Penalty	Points
Heat: 2	G Card	Touchdown	Bouncing	100
Position: 4	G Card	Touchdown	Three-point touchdown (tricycle gear aircraft ONLY)	400
	F Card	Final Approach to 100' AGL	Fishtailing	400
	Disqualif	ications		
	Card	Disqua	lification	

Landing 2 D	etail			
Distance Sco Penalties	ore: 4			
Card	Category	Penalty	Points	
Disqualificati	ions			
Card	Disqualifi	cation		

Belady, Zoltan Embry Riddle Aero. Univ. -Prescott 1629 Score: 251 Heat: 34 Position: 2

Landing 1 Detail			
Distance Score: 4	17		
Penalties			
Card	Category	Penalty	Points
Card Disqualifications	Category	Penalty	Points
	Category Disqualification	Penalty	Points

Landing 2	! Detail		
Distance Penalties	Score: 4		
Card	Category	Penalty	Points
F Card	Final Approach to 100' AGL	Addition of power after reduction	200
G Card	Final Approach below 100' AGL	Addition of power after reduction	200
Disqualific	cations		
Card	Disgualification		

Berris, Matthew Florida Institute of Technology 1711 Score: 639 Heat: 24 Position: 2

Distance Sco	ore: 164		
Penalties			
Card	Category	Penalty	Points
F Card	Final Turn	Over/Under shooting	50
C Card	Climbout	Poor tracking	25

Landing 2 Deta	il		
Distance Score Penalties	r:		
Card	Category	Penalty	Points
A Card	Other	Out of Target Box	400
Disqualification	s		

Adler, David	
Florida Institute of Technology	'
1712	
Score: 524	
Heat: 8	
Position: 1	

Landing 1 De	etail		
Distance Sco Penalties	ore: 74		
Card	Category	Penalty	Points
F Card	Final Turn	Over/Under shooting	50
Disqualificati	ions		
Card	Disg	ualification	

Landing 2 Det	ail		
Distance Scor Penalties			
Card	Category	Penalty	Points
A Card	Other	Out of Target Box	400
Disqualificatio	ns		
Card	Disqu	alification	

Reed, Shellbie	Landing 1 Detail			Landing 2 Det	ail		
Florida Institute of Technology	Distance Score:			Distance Scor	e: 136		
1716	Penalties			Penalties			
Score: 611	Card Category	Penalty	Points	Card	Category	Penalty	Points
Heat: 32	A Card Other	Out of Target Box	400	C Card	Climbout	Poor tracking	25
Position: 1	Disqualifications			F Card	Final Turn	Over/Under shooting	50
	Card Disqual	lification		Disqualificatio	ns		
				Card	Disqua	alification	
Bonilla, Davor	Landing 1 Detail			Landing 2 Det	ail		
Florida Institute of Technology	Distance Score:			Distance Scor	e [.] 178		
1718	Penalties			Penalties	0. 110		
Score: 678	Card Category	Penalty	Points	Card	Category	Penalty	Points
Heat: 16	F Card Final Turn	Over/Under shooting	50	F Card	Final Turn	Over/Under shooting	50
Position: 4	A Card Other	Out of Target Box	400	Disqualificatio	ns		
	Disqualifications			Card	Disqu	alification	
	Card Disqual	lification					
DiGrazia, Nicholas	Landing 1 Detail			Landing 2 Det	ail		
Florida Institute of Technology	Distance Score:			Distance Scor			
1721	Penalties			Penalties	e.		

	Lanuing I L
Florida Institute of Technology	5:1 0
1721	Distance So Penalties
Score: 800	Card
Heat: 40	A Card
Position: 3	Disqualifica
	Card

Meehan, Harper

1811

Score: DQ

Heat: 26

Position: 3

Jacksonville University

Landing 1 Deta	ail		
Distance Score Penalties	9:		
Card	Category	Penalty	Points
A Card	Other	Out of Target Box	400
Disqualification	าร		
Card	Disqua	alification	

il			Landing 2	Detail
			Distance Penalties	Score:
Category	Penalty	Points	Card	Category
Final Turn	Over/Under shooting	50	F Card	Final Approa
Touchdown	Bouncing	100	G Card	Final Approa

400

Disqualifications

Landing 1 Detail

Distance Score:

Penalties

Card

F Card

G Card

A Card

Card

Other

Disqualification

Out of Target Box

Distance Score: Penalties Card Category	Penalty	Points
A Card Other	Out of Target Box	400
Disqualifications		
Card Dis	qualification	

Landing 2	Detail		
Distance S	Score:		
Card	Category	Penalty	Points
F Card	Final Approach to 100' AGL	Addition of power after reduction	200
G Card	Final Approach below 100' AGL	Addition of power after reduction	200
A Card	Other	Out of Target Box	400
Disqualific	cations		
Card	Disqualificat	lion	
G Card	Wheelbarrow		

Heat: 2 Position: 2

Dauphinee, Michael	Landing 1 Detail	Landing 2 Detail
Jacksonville University	Distance Score: 193	Distance Score:
1812	Penalties	Penalties
Score: 593	Card Category Penalty Points	Card Category Penalty Points
Heat: 10	Disqualifications	A Card Other Out of Target Box 400
Position: 1	Card Disqualification	Disqualifications
		Card Disqualification
Zimmerman, Tristan	Landing 1 Detail	Landing 2 Detail
Jacksonville University	Distance Score: 50	Distance Score: 103
1813	Penalties	Penalties
Score: 303	Card Category Penalty Points	Card Category Penalty Points

Graham, Devon
Jacksonville University
1814
Score: 786
Heat: 18
Position: 4

Card	Category	Penalty	Points
G Card	Touchdown	Bouncing	100
F Card	Final Turn	Over/Under shooting	50
Card	Diegus	alification	

Distance Sco Penalties	ie. 103			
Card	Category	Penalty	Points	
Disqualificatio	ons			
	Disqualifi	ation		

vistance Sco venalties	ore: 61		
Card	Category	Penalty	Points
F Card	Final Turn	Over/Under shooting	50
G Card	Touchdown	Excessive float	200
Disqualificat	ions		
Card	Disqu	alification	

Landing 2 D	etali		
Distance Sco	ore:		
Penalties			
Card	Category	Penalty	Points
F Card	Final Turn	Over/Under shooting	50
A Card	Other	Out of Target Box	400
C Card	Climbout	Poor tracking	25
Disqualificati	ions		
Card	Disa	ualification	

Pinto, Philip
Jacksonville University
1815
Score: 1057
Heat: 34
Position: 1

Distance S Penalties	Score: 107		
Card	Category	Penalty	Points
F Card	Final Turn	Over/Under shooting	50
G Card	Touchdown	Three-point touchdown (tricycle gear aircraft ONLY)	400
Disqualific	cations		
Card		Disgualification	

Landing 2 Detail			
Distance Score: Penalties			
Card	Category	Penalty	Points
G Card	Touchdown	Landing in a crab	100
A Card	Other	Out of Target Box	400
Disqualifications			
Card	Disqualifica	tion	

e: Category	Penalty	Points
Category	Penalty	Points
Category	Penalty	Points
Touchdown Other	Go-around (own fault) Out of Target Box	300 400
	Out of faiger box	400
Disqu	ualification	
	ons Disqu	Disqualification

Landing 2 Detail			
Distance Score: 6 Penalties	9		
Card	Category	Penalty	Points
Disqualifications			
Card	Disqualification		

Einwich, Michael	
Kansas State University - Salina	
1911	
Score: 732	
Heat: 14	
Position: 2	

Landing 1 D	Detail		
Distance So Penalties	core:		
Card	Category	Penalty	Points
G Card	Touchdown	Go-around (own fault)	300
C Card	Turn to Crosswind	Low turn to crosswind	400
A Card	Other	Did Not Land	0
Disqualifica	tions		
Card	Disgualific	ation	

Landing 2 De	tail		
Distance Sco	re: 32		
Penalties			
Card	Category	Penalty	Points
Disqualificatio	ons		
Card	Disqualific	ation	

Hebbard, Cole
Kent State University
2013
Score: 203
Heat: 5
Position: 2

Distance Sc	ore: 52		
Penalties			
Card	Category	Penalty	Points
F Card	Final Turn	Over/Under shooting	50

Landing 2 D	etail			
Distance Sc	ore: 101			
Penalties				
Card	Category	Penalty	Points	
	ions			
Disqualificat				
Disqualificat Card	Disqualifi	cation		

Goussios, Madeline
Kent State University
2014
Score: 1050
Heat: 29
Position: 3

Landing 1 De	tail		
Distance Sco Penalties Card	re: Category	Penalty	Points
F Card	Final Turn	Over/Under shooting	50
A Card	Other	Out of Target Box	400
Disqualificatio	ons		
Card	Disqu	alification	

Landing 2	? Detail		
Distance Penalties			
Card	Category	Penalty	Points
F Card	Final Approach to 100' AGL	Addition of power after reduction	200
G Card	Final Approach below 100' AGL	Addition of power after reduction	200
A Card	Other	Out of Target Box	400
Disqualifi	cations		
Card	Disgualification		

McCabe, Jeff	Landing 1 Detai	I			Landing 2 Deta	ail		
Kent State University	Distance Score:				Distance Score	e: 10		
2015	Penalties				Penalties	6. 19		
Score: 319	Card	Category	Penalty	Points	Card	Category	Penalty	Points
Heat: 21	G Card	Touchdown	Go-around (own fault)	300	Disqualification	ns		
Position: 4	A Card	Other	Did Not Land	0	Card	Disqu	alification	
	Disqualifications	3						
	Card	Disqual	lification					
Maxwell, Samuel	Landing 1 Detai	I			Landing 2 Deta	ail		
Kent State University	Distance Score:	77			Distance Score	e: 63		
2016	Penalties				Penalties			
Score: 215	Card	Category	Penalty	Points	Card	Category	Penalty	Points
Heat: 37	C Card	Climbout	Poor tracking	25	B Card	Takeoff Roll	Improper Crosswind Technique	50
Position: 1	Disqualifications	3			Disqualification	ns		
	Card	Disqual	lification		Card	Disqu	alification	

Ludwiczak, George
Kent State University
2032
Score: 345
Heat: 13
Position: 1

Landing 1	Detail		
Distance S Penalties	Score: 48		
Card	Category	Penalty	Points
G Card	Final Approach below 100' AGL	Addition of power after reduction	200
F Card	Final Approach to 100' AGL	Addition of power after reduction	200
Disqualific	cations		
Card	Disgualification		

Landing 2 De	ail		
Distance Scor	re: 97		
Card	Category	Penalty	Points
Disqualificatio	ns		

Day, Jesse
LeTourneau University
2112
Score: 165
Heat: 37
Position: 3

Landing 1 I	Detail		
Distance S Penalties	core: 48		
Card	Category	Penalty	Points
B Card	Takeoff Roll	Improper Crosswind Technique	50
	ations		
Disqualifica			

Landing 2 [Detail		
Distance So Penalties	core: 17		
Card	Category	Penalty	Points
B Card	Takeoff Roll	Improper Crosswind Technique	50
Disqualifica	tions		
Card	Dis	squalification	

Gasca, Marcelo
LeTourneau University
2113
Score: 102
Heat: 13
Position: 2

Landing 1 De	etail				
Distance Sco Penalties	re: 34				
Card	Category	Penalty	Points		
F Card	Final Turn	Over/Under shooting	50		
Disqualifications					
Card	Disqu	ualification			

Landing 2 D	etail			
Distance Sc Penalties Card		Desetter	Points	
Disqualificat	Category	Penalty	Points	_
Card	Disqualific	ation		-

Hegg, Jonathan								
	Landing 1 [Detail			Landing 2	Detail		
LeTourneau University	Distance So	core: 129			Distance	Score: 78		
2114	Penalties				Penalties			
Score: 457	Card	Category	Penalty	Points	Card	Category	Penalty Points	
Heat: 21	G Card	Final Approach below 100' AGL	Addition of power after reduction	200	Disqualific	ations		
Position: 3	F Card	Final Turn	Over/Under shooting	50	Card	Disqualification	1	
	F Card	Final Approach to 100' AGL	Addition of power after reduction	200				
	Disqualifica	ations						
	Card	Disqualification						
Lovsted, Joshua								
	Landing 1 E	Detail			Landing 2	Detail		
LeTourneau University					-			
LeTourneau University 2115	Distance So				Distance			
		core: 82	Penalty Poir	ts	-		Penalty	Points
2115	Distance So Penalties	core: 82 Category	Penalty Poir Excessive float 200	ts	Distance S Penalties	Score:	Penalty Late power reduction	Points 100
2115 Score: 1082	Distance So Penalties Card G Card	core: 82 Category Touchdown	-	ts	Distance S Penalties Card	Score: Category	Late power reduction	100
2115 Score: 1082 Heat: 29	Distance So Penalties Card	core: 82 Category Touchdown	Excessive float 200	ts	Distance S Penalties Card D Card	Score: Category Power Reduction Final Approach below 100' AGL	Late power reduction	100

Disqualifications Card

Petry, Brendan	Landing 1 Detail			
LeTourneau University	Distance Score:	10		
2116	Penalties	10		
Score: 38	Card	Category	Penalty	Points
Heat: 5	Disqualifications			
Position: 1	Card	Disqualifi	cation	

Landing 2 D	etail		
Distance Sc Penalties	ore: 20		
Card	Category	Penalty	Points
Disqualificat	ions		
	Disqualific		

Disqualification

Bowen, Meltonique
Lewis University
2215
Score: 1300
Heat: 11
Position: 2

Landing 1 De	tail		
Distance Sco	re:		
Penalties			
Card	Category	Penalty	Points
A Card	Other	Out of Target Box	400
Disqualificatio	115		

Landing 2	Detail		
Distance : Penalties	Score:		
Card	Category	Penalty	Points
G Card	Touchdown	Landing off runway centerline	100
G Card	Touchdown	Three-point touchdown (tricycle gear aircraft ONLY)	400
A Card	Other	Out of Target Box	400
Disqualific	cations		
Card		Disqualification	

Schiedemeyer, Jarrett	Landing 1	Detail			Land	ing 2 D	Detail		
Lewis University	Distance	Secret			Diete	noo S/	2010: 52		
2218	Penalties				Distance Score: 52 Penalties				
Score: 452	Card	Category	Penalty	Points	Ca	d	Category	Penalty Points	
Heat: 3	A Card	Other	Out of Target Box	400	Disq	ualifica	tions		
Position: 1	Disqualific	Disqualifications			Ca	ď	Disqualificati	on	
	Card	Disqualific	ation						
Carreno, Laura	Landing 1	Detail			Land	ing 2 C	Detail		
Lewis University		_							
2220	Distance Penalties				Dista	ince So ilties	core:		
Score: 1425	Card	Category	Penalty	Points	Ca	ď	Category	Penalty	Points
Heat: 35	E Card	Base Leg	Addition of power after reduct	ion 200	FC	ard	Final Approach to 100' AGL	Addition of power after reduction	200
Position: 3	F Card	Final Approach to 100' AGI	Addition of power after reduct	ion 200	A C	ard	Other	Out of Target Box	400
	G Card	Final Approach below 100'	AGL Addition of power after reduct	ion 200	СС	ard	Climbout	Poor tracking	25
	G Card	Touchdown	Power left on at touchdown	200	Disq	ualifica	tions		
	A Card	Other	Out of Target Box	400	Ca	ď	Disqualificati	on	

Montoya, Monique
Lewis University
2221
Score: DQ
Heat: 27
Position: 4

Disqualifications Card

Score:		
Category	Penalty	Points
Final Turn	Over/Under shooting	50
Climbout	Poor tracking	25
Touchdown	Bouncing	100
Touchdown	Three-point touchdown (tricycle gear aircraft ONLY)	400
Other	Did Not Land	0
ations		
	Category Final Turn Climbout Touchdown Touchdown Other	CategoryPenaltyFinal TurnOver/Under shootingClimboutPoor trackingTouchdownBouncingTouchdownThree-point touchdown (tricycle gear aircraft ONLY)OtherDid Not Land

Disqualification

Landing 2 D	etail		
Distance Sc Penalties	pre:		
Card	Category	Penalty	Points
F Card	Final Turn	Over/Under shooting	50
A Card	Other	Out of Target Box	400
Disqualificat	ions		
Card		Disqualification	
G Card		Porpoising	

Ernsting, Scotlond	
Lewis University	
2222	
Score: 775	
Heat: 19	
Position: 3	

Distance Sc	ore:		
Penalties			
Card	Category	Penalty	Points
F Card	Final Turn	Over/Under shooting	50
G Card	Touchdown	Go-around (own fault)	300
A Card	Other	Did Not Land	0
Disqualificat	ions		
Card	Disqu	alification	

Landing 2 Detai	I		
Distance Score: Penalties			
Card	Category	Penalty	Points
C Card	Climbout	Poor tracking	25
A Card	Other	Out of Target Box	400
Disqualifications	3		
Card	Disqual	ification	

Bond, Noah

2312

Score: 750

Heat: 21

Position: 2

Liberty University

Kasyanov, Maison	Landing 1 Det	ail				Landing 2 Det
Liberty University	Distance Scor					Distance Scor
2311	Penalties	e.				Penalties
Score: 1023	Card	Category	Penalty	Points		Card
Heat: 6	G Card	Touchdown	Go-around (own fault)	300		G Card
Position: 4	A Card	Other	Out of Target Box	400		F Card
	Disqualificatio	ns				Disqualificatio
	Card	Disqu	alification			Card

Landing 1 Detail

Distance Score:

Category

Touchdown

Other

Climbout

Penalties

Card

G Card

A Card

C Card

Card

Disqualifications

Landing 2 D	etail		
Distance Sc Penalties	ore: 73		
Card	Category	Penalty	Points
G Card	Touchdown	Excessive float	200
F Card	Final Turn	Over/Under shooting	50
Disqualificat	ions		
Card	Disqu	alification	

istance Sco	re:		
enalties			
Card	Category	Penalty	Points
A Card	Other	Out of Target Box	400
C Card	Climbout	Poor tracking	25
isqualificatio	ons		
Card	Disqu	alification	

Landing 2 D	etail		
Distance Sc Penalties	ore:		
Card	Category	Penalty	Points
G Card	Touchdown	Go-around (own fault)	300
F Card	Final Turn	Over/Under shooting	50
A Card	Other	Did Not Land	0
Disqualificat	ions		
Card	Disqu	alification	

Thennes, Victor	
Liberty University	
2314	
Score: 373	
Heat: 13	
Position: 3	

Landing 1 D	etail		
Distance Sci	ore: 23		
Penalties			
Card	Category	Penalty	Points
	ions		
Disqualificat			

Penalty

Did Not Land

Poor tracking

Disqualification

Go-around (own fault)

Points

300

0

25

Legoas, Ashley
Liberty University
2317
Score: 451
Heat: 37
Position: 2

Landing 1 D	etail		
Distance Sc Penalties	ore: 76		
Card	Category	Penalty	Points
F Card	Final Turn	Over/Under shooting	50
Disqualificat	ions		
Card	Disa	ualification	

Distance Score:				
nalties				
ard	Category	Penalty	Points	
Card	Touchdown	Go-around (own fault)	300	
Card	Other	Did Not Land	0	
Card	Climbout	Poor tracking	25	
squalificat	ions			
ard	Disa	ualification		

Lewis, Olivia	Landing 1 Detail			Landing 2 D	etail		
Liberty University	Distance Score:			Distance So			
2325	Penalties			Penalties	ore.		
Score: 1200	Card Category	Penalty	Points	Card	Category	Penalty	Points
Heat: 29	G Card Touchdown	Bouncing	100	G Card	Touchdown	Go-around (own fault)	300
Position: 1	G Card Touchdown	Three-point touchdown (tricycle gear aircraft ONLY)	400	A Card	Other	Did Not Land	0
	A Card Other	Out of Target Box	400	Disqualifica	lions		
	Disqualifications			Card	Disqua	alification	
	Card	Disqualification					

Kreck, Declan
Metropolitan State Univ. of Denver
2411
Score: 114
Heat: 1
Position: 1

Distance Sc	ore: 48		
Penalties			
Card	Category	Penalty	Points
Disqualificat	ions		
Disqualificat	ions		

Landing 2 De	ətail		
Distance Sco	ore: 66		
Penalties			
Card	Category	Penalty	Points
Diamatificanti	ons		
Disqualificati			

Broome, Camille	Landing 1	Detail		
Metropolitan State Univ. of Denver	Distance	Score: 108		
2414	Penalties			
Score: 1376	Card	Category	Penalty	Points
Score. 1370	F Card	Final Turn	Over/Under shooting	50
Heat: 25			g	
	C Card	Climbout	Poor tracking	25
Position: 4	G Card	Touchdown	Three-point touchdown (tricycle gear aircraft ONLY)	400
	Disqualifi	cations		
	Card		Disqualification	

Landing 2	2 Detail		
Distance Penalties	Score: 118		
Card	Category	Penalty	Points
F Card	Final Turn	Over/Under shooting	50
C Card	Climbout	Poor tracking	25
G Card	Touchdown	Bouncing	100
G Card	Touchdown	Three-point touchdown (tricycle gear aircraft ONLY)	400
D Card	Power Reduction	Late power reduction	100
Disqualifi	cations		
Card		Disqualification	

Hafner, Zoe
Metropolitan State Univ. of Denver
2417
Score: 875
Heat: 9
Position: 2



Landing 2 D	etail		
Distance Sc	ore:		
Penalties			
Card	Category	Penalty	Points
G Card	Touchdown	Go-around (own fault)	300
F Card	Final Turn	Over/Under shooting	50
A Card	Other	Did Not Land	0
Disqualificat	ions		
Card	Disqu	alification	

Kellogg, John

Denver

2424 Score: 650 Heat: 17 Position: 3

Metropolitan State Univ. of

Yorga, Kaitlyn	Landing 1 D	etail			Landing 2 [Detail	
Metropolitan State Univ. of Denver	Distance Sco	ore: 53			Distance S	core: 27	
2418	Penalties				Penalties		
Score: 280	Card	Category	Penalty	Points	Card	Category	Penalty
	F Card	Final Turn	Over/Under shooting	50	G Card	Touchdown	Landing
Heat: 33	C Card	Climbout	Poor tracking	25	C Card	Climbout	Poor tra
Position: 3			3				
	Disqualificat	ions			Disqualifica	ations	
	Card	Disq	ualification		Card	Di	squalificatio

Landing 1 De	tail			Land
Distance Scor Penalties	e:			Dista Pena
Card	Category	Penalty	Points	Car
G Card	Touchdown	Go-around (own fault)	300	GC
F Card	Final Turn	Over/Under shooting	50	A C
A Card	Other	Did Not Land	0	Disq
Disqualificatio	ns			Car
Card	Disqu	alification		

Landing 2 [Detail		
Distance So Penalties	core: 27		
Card	Category	Penalty	Points
G Card	Touchdown	Landing off runway centerline	100
C Card	Climbout	Poor tracking	25
Disqualifica	ations		
Card	Dis	squalification	

stance Sc	ore:		
enalties			
		D <i>V</i>	
Card	Category	Penalty	Points
G Card	Touchdown	Go-around (own fault)	300
A Card	Other	Did Not Land	0
Disqualificat	ions		
Card	Disqu	alification	

Hanson, Jacob
Minnesota State Univ Mankato
2512
Score: 724
Heat: 8
Position: 4

Landing 1			
Distance \$	Score: 32		
Penalties			
Card	Category	Penalty	Points
E Card	Base Leg	Addition of power after reduction	200
G Card	Touchdown	Three-point touchdown (tricycle gear aircraft ONLY)	400
Disqualific	ations		
Card		Disgualification	

Landing 2 De	etail		
Distance Sco Penalties	ore: 42		
Card	Category	Penalty	Points
F Card	Final Turn	Over/Under shooting	50
Disqualificati	ons		
Card	Disq	ualification	



Distance S	core:		
Penalties			
Card	Category	Penalty	Points
B Card	Takeoff Roll	Improper Crosswind Technique	50
F Card	Final Turn	Over/Under shooting	50
G Card	Touchdown	Excessive float	200
A Card	Other	Out of Target Box	400
Disqualifica	ations		
Card		Disqualification	

Landing 2 D	etail		
Distance Sc Penalties	ore:		
Card	Category	Penalty	Points
F Card	Final Turn	Over/Under shooting	50
A Card	Other	Out of Target Box	400
Disqualificat	ions		
Card	Disq	ualification	

Eberhardy, Trenten	Landing 1 Deta	ail			Landing
Minnesota State Univ Mankato	Distance Score	a: 42			Distance
2519	Penalties				Penalties
Score: 442	Card	Category	Penalty	Points	Card
Heat: 23	Disqualification	IS			A Card
Position: 2	Card	Disqualif	cation		Disqualif
					Card

Landing 2 Deta	il		
Distance Score Penalties Card	Category	Penalty	Points
A Card	Other	Out of Target Box	400
Disqualification	s		
Card	Diamu	alification	

Grimm, Coltin	Landing 1 De	etail		
Minnesota State Univ Mankato	Distance Sco	ore: 51		
2520	Penalties			
Score: 701	Card	Category	Penalty	Points
Heat: 39	F Card	Final Turn Over/Under shooting		50
Position: 1	Disqualificati			
	Card	Disqu	alification	

Landing 2	2 Detail		
Distance Penalties			
Card	Category	Penalty	Points
G Card	Final Approach below 100' AGL	Addition of power after reduction	200
A Card	Other	Out of Target Box	400
Disqualific	cations		
Card	Disgualification		

Miller, Colby
Minnesota State Univ Mankato
2521
Score: 587
Heat: 15
Position: 3

Landing 1 De	etail		
Distance Sco Penalties	re:		
Card	Category	Penalty	Points
E Card	Base Leg	Constant turn to final	25
F Card	Final Turn	Over/Under shooting	50
A Card	Other	Out of Target Box	400
Disqualification	ons		
Card	Disq	ualification	

Landing 2 Det	ail			
Distance Scor Penalties	e: 112			
Card	Category	Penalty	Points	
Disqualificatio	ns			
Card	Disqualificat	ion		

Ahlstrom, Dash
Oklahoma State University
2612
Score: 289
Heat: 7
Position: 1

	Score: 62		
Penalties			
Card	Category	Penalty	Points
G Card	Final Approach below 100' AGL	Addition of power after reduction	200
F Card	Final Approach to 100' AGL	Addition of power after reduction	200

Landing 2 De	etail			
Distance Sco	ore: 27			
Penalties				
Card	Category	Penalty	Points	
Disqualificati	ons			
Card	Disqualific	ation		

Contestant Hogg,

	Card	Disqualification		
	Disqualific	ations		
	A Card	Other	Out of Target Box	400
	G Card	Touchdown	Landing off runway centerline	100
Position: 3	G Card	Final Approach below 100' AGL	Addition of power after reduction	200
Heat: 31	F Card	Final Approach to 100' AGL	Addition of power after reduction	200
Score: 1106	Card	Category	Penalty	Points
2617	Penalties	score.		
Oklahoma State University	Distance			
Hogg, John	Landing 1	Detail		

Category	Penalty	Points
Takeoff Roll	Centerline Deviation	25
Final Turn	Over/Under shooting	50
Final Approach to 100' AGL	Addition of power after reduction	200
Final Approach below 100' AGL	Addition of power after reduction	200
Touchdown	Landing off runway centerline	100
	Takeoff Roll Final Turn Final Approach to 100' AGL Final Approach below 100' AGL	Takeoff Roll Centerline Deviation Final Turn Over/Under shooting Final Approach to 100' AGL Addition of power after reduction Final Approach below 100' AGL Addition of power after reduction

Kelly, Michael	Landing 1 Detail	I		
Oklahoma State University	Distance Score:	10		
2620	Penalties	49		
Score: 449	Card	Category	Penalty	Points
Heat: 23	Disqualifications	3		
Position: 3	Card Disqualification			

Landing 2 De	etail		
Distance Sco Penalties Card		Provide	Points
A Card	Other	Penalty Out of Target Box	400
Disqualificati			
Card		alification	

Klein, Kaylin
Oklahoma State University
2622
Score: 430
Heat: 15
Position: 2

Landing 1	Detail		
Distance S Penalties	Score: 18		
Card	Category	Penalty	Points
G Card	Final Approach below 100' AGL	Addition of power after reduction	200
F Card	Final Approach to 100' AGL	Addition of power after reduction	200
Disqualific	cations		
Card	Disqualification		

Landing 2 Detail					
Distance Score: 162 Penalties					
Card	Category	Penalty	Points		
F Card	Final Turn	Over/Under shooting	50		
Disqualifications					
Card	Disq	ualification			

Newman, Macy	
Oklahoma State University	
2626	
Score: 302	
Heat: 39	
Position: 2	

Landing 1	Detail		
Distance S Penalties	Score: 41		
Card	Category	Penalty	Points
F Card	Final Approach to 100' AGL	Addition of power after reduction	200
G Card	Final Approach below 100' AGL	Addition of power after reduction	200
Disqualific	ations		
Card	Disqualification		

Landing 2 De	tail		
Distance Sco Penalties	re: 61		
Card	Category	Penalty	Points
Disqualificatio	ons		
	Disqualifica	tion	

Garmendia. Mikel							
Garmendia, Miker	Landing 1 Detail			Landing 2	Detail		
Polk State College	Distance Score:			Distance	Score: 48		
2712	Penalties			Penalties			
Score: 648	Card Category	Penalty Poin	nts	Card	Category	Penalty Poi	nts
Heat: 7	A Card Other	Out of Target Box 400		G Card	Touchdown	Excessive float 200	
Position: 2	Disqualifications			Disqualific	cations		
	Card Disqualifica	ation		Card	Disqualificat	ion	
Chamberland, James							
Chambenand, James	Landing 1 Detail			Landing 2	Detail		
Polk State College	Landing 1 Detail			Landing 2	Detail		
Polk State College	Landing 1 Detail Distance Score: 27			Landing 2 Distance			
Polk State College	Distance Score: 27	Penalty	Points	Distance		Penalty	Points
Polk State College 2723	Distance Score: 27 Penalties	-		Distance Penalties	Score: 26	Penalty Centerline Deviation	Points 25
Polk State College 2723 Score: 578	Distance Score: 27 Penalties Card Category	-		Distance Penalties Card B Card	Score: 26 Category	•	

25

Disqualifications

Card

O'Quinn, Austin Polk State College 2724 Score: 1038 Heat: 15 Position: 1

Landing 1 De	etail		
Distance Sco Penalties	ore:		
Card	Category	Penalty	Points
G Card	Touchdown	Excessive float	200
C Card	Climbout	Poor tracking	25
A Card	Other	Out of Target Box	400
Disqualificati	ons		
Card	Disqua	lification	

Disqualification

Irregular pattern

C Card Crosswind

Disqualifications

Card

Landing 2 De	tail		
Distance Sco Penalties	re: 188		
Card	Category	Penalty	Points
G Card	Touchdown	Excessive float	200
C Card	Climbout	Poor tracking	25
Disqualificati	ons		
Card	Disqualif	ication	

G Card Final Approach below 100' AGL Addition of power after reduction 200

Disqualification

Laehu, Kaden
Purdue University
2813
Score: 491
Heat: 33
Position: 4

Landing 1 De	ail		
Distance Score	re: 48		
Penalties			
Card	Category	Penalty	Points
G Card	Touchdown	Bouncing	100
G Card	Touchdown	Excessive float	200
Disqualificatio	ns		
Card	Disqualif	ication	

Landing 2 De	tail		
Distance Sco Penalties	re: 143		
Card	Category	Penalty	Points
Disqualificatio	ons		
Card	Disqualific	ation	

Stache, Henry	Landing 1 Deta	ail			Landing	2 Detail			
Purdue University		22			D . 1	0 00			
2815	Distance Score Penalties	9: 36			Distance Penalties	Score: 28			
Score: 89	Card	Category	Penalty Po	ints	Card	Cate	gory Pe	nalty P	oints
Heat: 17	C Card	Climbout	Poor tracking 25		Disqualifi	cations			
Position: 1	Disqualification	ıs			Card		Disqualification		
	Card	Disqualificati	on						
Agan, Ryan	Landing 1 Deta	ail			Landing	2 Detail			
Agan, Ryan Purdue University									
	Landing 1 Deta Distance Score Penalties				Landing : Distance Penalties	Score:			
Purdue University	Distance Score Penalties		Penalty	Points	Distance	Score:	Penalty		Poir
Purdue University 2821 Score: DQ	Distance Score Penalties Card Cat	ə: 14			Distance Penalties	Score:	Penalty Bouncing		Poi 100
Purdue University 2821	Distance Score Penalties Card Cat G Card Fin:	e: 14 tegory			Distance Penalties Card	Score: Category	-	(tricycle gear aircraft C	100

Disqualifications

Card

G Card

Carroll, Nolan Purdue University 2822 Score: 1200 Heat: 25 Position: 1 Disqualifications

Card

G Card

Distance S	core:		
Penalties			
Card	Category	Penalty	Points
F Card	Final Approach to 100' AGL	S-turns	400
A Card	Other	Out of Target Box	400

Disqualification

Slips to lose altitude

Landing 2 Deta	il		
Distance Score Penalties			
Card	Category	Penalty	Points
A Card	Other	Out of Target Box	400
Disqualification	s		
	Diamo	lification	

Disqualification

Porpoising

DeVergillo, Robert
Purdue University
2823
Score: 252
Heat: 1
Position: 3

Landing 1 Det	an		
Distance Scor Penalties	re: 43		
Card	Category	Penalty	Points
G Card	Touchdown	Bouncing	100
C Card	Climbout	Poor tracking	25
Disqualificatio	ns		
Card	Disqualifi		

Landing 2 De	etail			
Distance Sco Penalties	ore: 9			
Card	Category	Penalty	Points	
F Card	Final Turn	Over/Under shooting	50	
C Card	Climbout	Poor tracking	25	
Disqualifications				
Card	Disqu	alification		

Warren, Brenna	Landing 1 Del	tail			Landing 2 De	etail		
Rocky Mountain College	Distance Scor				Distance Sco	100		
2912	Penalties	e:			Penalties	ire: 192		
Score: 692	Card	Category	Penalty	Points	Card	Category	Penalty	Points
Heat: 21	F Card	Final Turn	Over/Under shooting	50	F Card	Final Turn	Over/Under shooting	50
Position: 1	A Card	Other	Out of Target Box	400	Disqualification	ons		
	Disqualificatio	ns			Card	Disqu	alification	
	Card	Disqua	lification					
Guthridge, Andrew	Landing 1 Det	tail			Landing 2 De	etail		
Rocky Mountain College	Distance Scor	· · ·			Distance Sco	ro: 111		
2914	Penalties	e.			Penalties	ie. 111		
Score: 561	Card	Category	Penalty	Points	Card	Category	Penalty	Points
Heat: 5	A Card	Other	Out of Target Box	400	F Card	Final Turn	Over/Under shooting	50
Position: 3	Disqualificatio	ns			Disqualificati	ons		
	Card	Disqua	lification		Card	Disqu	alification	

Ogle, Shane
Rocky Mountain College
2915
Score: 608
Heat: 37
Position: 4

Distance Sci	ore:		
enalties			
Card	Category	Penalty	Points
F Card	Final Turn	Over/Under shooting	50
A Card	Other	Out of Target Box	400

Landing 2 I	Detail		
Distance S Penalties	core: 58		
Card	Category	Penalty	Points
B Card	Takeoff Roll	Improper Crosswind Technique	50
F Card	Final Turn	Over/Under shooting	50
Disqualifica	ations		
Card	Di	squalification	

Boaz, Cory
Rocky Mountain College
2916
Score: 466
Heat: 29
Position: 2

anding 1 Def	ail		
istance Scor	e:		
Penalties			
Card	Category	Penalty	Points
A Card	Other	Out of Target Box	400
	ne		
Disqualificatio	113		

Landing 2 Detail			
Distance Score: Penalties	66		
Card	Category	Penalty	Points
Disqualifications			
Card	Disqualification		

Gilbert, Patrick
Rocky Mountain College
2926
Score: 172
Heat: 14
Position: 4

Landing 1 Detail			
Distance Score: 53 Penalties			
Card	Category	Penalty	Points
G Card	Touchdown	Ballooning	50
Disqualifications			
Card	Disqualification		

Landing 2 Detail				
Distance Score: 6 Penalties	69			
Card	Category	Penalty	Points	
Disqualifications				
Card	Disqualific	ation		
Card	Disqualific	ation		

Dadoun, Brandan	Landing 1 Detail	Landing 2 Detail
San Jose State University 3011	Distance Score: 23 Penalties	Distance Score: 3 Penalties
Score: 26	Card Category Penalty Points	Card Category Penalty Points
Heat: 16	Disqualifications	Disqualifications
Position: 2	Card Disqualification	Card Disqualification

Hernandez, Juan	Landing 1 De	etail		
San Jose State University	Distance Sco			
3012	Penalties	bre:		
Score: 1100	Card	Category	Penalty	Points
Heat: 31	D Card	Power Reduction	Late power reduction	100
Position: 2	F Card	Final Turn	Over/Under shooting	50
	G Card	Touchdown	Go-around (own fault)	300
	A Card	Other	Did Not Land	0
	Disqualificati	ons		
	Card	Disqualificati	ion	

istance S enalties	core:		
Card	Category	Penalty	Points
F Card	Final Turn	Over/Under shooting	50
G Card	Touchdown	Improper Crosswind Technique	200
A Card	Other	Out of Target Box	400
Disqualifica	ations		
Card	Di	squalification	

LaPuzza, Andrew
San Jose State University
3013
Score: 1500
Heat: 39
Position: 3

Distance S	core:		
Penalties			
Card	Category	Penalty	Points
E Card	Base Leg	Addition of power after reduction	200
G Card	Touchdown	Go-around (own fault)	300
A Card	Other	Did Not Land	0

Landing 2	Detail		
Distance S Penalties	Score:		
Card	Category	Penalty	Points
E Card	Base Leg	Addition of power after reduction	200
G Card	Touchdown	Three-point touchdown (tricycle gear aircraft ONLY)	400
A Card	Other	Out of Target Box	400
Disqualific	ations		
Card		Disqualification	

Guevara, Robert
San Jose State University
3017
Score: 193
Heat: 7
Position: 3

Landing 1 Deta	ail		
Distance Score Penalties	e: 51		
Card	Category	Penalty	Points
Disqualification	าร		

Landing 2 D	etail		
Distance Sc Penalties	ore: 92		
Card	Category	Penalty	Points
F Card	Final Turn	Over/Under shooting	50
Disqualificat	ions		
Card	Disa	ualification	

Crockett, Caleb	Landing	1 Detail			Landing 2 D	Detail		
San Jose State University	Distance	e Score: 78			Distance So			
3021	Penaltie				Penalties	ore.		
Score: 1228	Card	Category	Penalty	Points	Card	Category	Penalty	Points
Heat: 23	G	Final Approach below	Diving for the line	400	F Card	Final Turn	Over/Under shooting	50
Position: 1	Card	100' AGL		100	G Card	Touchdown	Go-around (own fault)	300
	G Card	Touchdown	Three-point touchdown (tricycle gear aircraft ONLY)	400	A Card	Other	Did Not Land	0
	Disquali	fications			Disqualifica	tions		
	Card	Disqual	lification		Card	Disqu	alification	

Weber, Braden
Southeastern Oklahoma State Univ
3113
Score: 682
Heat: 28
Position: 1

Distance Sco	ore:		
Penalties			
Card	Category	Penalty	Points
F Card	Final Turn	Over/Under shooting	50
A Card	Other	Out of Target Box	400
Disqualificati	ons		

Landing 2 D	etail		
Distance Sc Penalties	ore: 82		
Card	Category	Penalty	Points
F Card	Final Turn	Over/Under shooting	50
G Card	Touchdown	Bouncing	100
Disqualificat	ions		
Card	Disgua	alification	

Kirby, Peyton
Southeastern Oklahoma State Univ
3114
Score: 456
Heat: 36
Position: 1

Landing 1 De	etail		
Distance Sco Penalties		Proster	Palata
Card	Category	Penalty	Points
F Card	Final Turn	Over/Under shooting	50
G Card	Touchdown	Go-around (own fault)	300
A Card	Other	Did Not Land	0
Disqualificatio	ons		
Card	Disqua	alification	

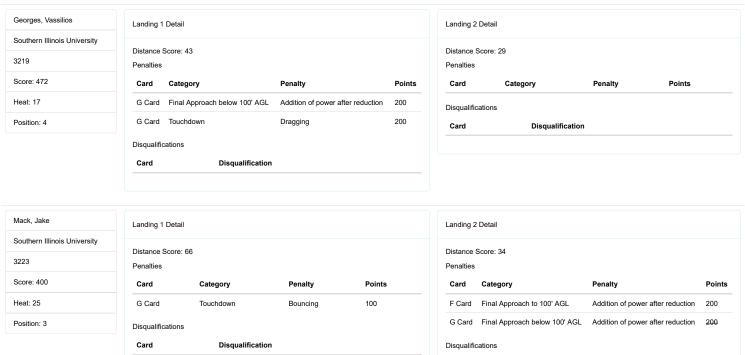
Landing 2 Detail					
Distance Score: 31 Penalties					
Card	Category	Penalty	Points		
B Card	Takeoff Roll	Improper Crosswind Technique	50		
C Card	Climbout	Poor tracking	25		
Disqualifications					
Card Disgualification					

Lopez, Nathan
Southeastern Oklahoma State Univ
3115
Score: 63
Heat: 20
Position: 2

Distance 0			
Distance Score Penalties	e: 7		
Penallies			
Card	Category	Penalty	Points
C Card	Climbout	Poor tracking	25
Disqualification	ns		

Landing 2 D	etail			
Distance Sc	ore: 31			
Penalties				
Card	Category	Penalty	Points	
Disqualificat	ions			
Card	Disqualific	ation		

Craycraft, Alex	Landing 1 Detail	Landing 2 Detail
Southeastern Oklahoma		
State Univ 3118	Distance Score: Penalties	Distance Score: 71 Penalties
Score: 696	Card Category Penalty Points	Card Category Penalty Points
	G Card Final Approach below 100' AGL Addition of power after reduction 200	C Card Climbout Poor tracking 25
Heat: 5	F Card Final Approach to 100' AGL Addition of power after reduction 200	Disqualifications
Position: 4	A Card Other Out of Target Box 400	Card Disqualification
	Disqualifications	
	Card Disqualification	
Weigel, Luke	Landing 1 Detail	Landing 2 Detail
Southeastern Oklahoma State Univ	Distance Score: 96	Distance Score: 163
3119	Penalties	Penalties
Score: 359	Card Category Penalty Points	Card Category Penalty Points
Heat: 12	G Card Touchdown Landing off runway centerline 100	Disqualifications
	Disqualifications	Card Disqualification
Position: 3	Card Disqualification	
Snodgrass, Dayne	Landing 1 Detail	Landing 2 Detail
Southern Illinois University		
3211	Distance Score: 25 Penalties	Distance Score: 17 Penalties
Score: 42	Card Category Penalty Points	Card Category Penalty Points
Heat: 1	Disqualifications	Disqualifications
Position: 2	Card Disqualification	Card Disqualification
Torres, Mateo	Landing 1 Detail	Landing 2 Detail
Southern Illinois University		
3212	Distance Score: 83 Penalties	Distance Score: 3 Penalties
Score: 86	Card Category Penalty Points	Card Category Penalty Points
Heat: 33	Disqualifications	Disqualifications
Position: 1	Card Disqualification	Card Disqualification
Cogan, Samuel	Leveling (Detail	
Southern Illinois University	Landing 1 Detail	Landing 2 Detail
3217	Distance Score: 8	Distance Score: 66
Score: 74	Penalties Card Category Penalty Points	Penalties Card Category Penalty Points
Heat: 9		
Position: 1	Disqualifications	Disqualifications
	Card Disqualification	Card Disqualification



Card

Mushkin, Darren	Landing 1 Detai	I		
St. Louis Univ Parks College	Distance Score:			
3311	Penalties	_		
Score: 800	Card	Category	Penalty	Points
Heat: 4	A Card	Other	Out of Target Box	400
Position: 3	Disqualifications Card	Disqualifi	cation	
		•		

Landing 2 Deta	il		
Distance Score Penalties Card	Category	Penalty	Points
A Card	Other	Out of Target Box	400
Disqualification	6		
Card	Disqua	lification	

Disqualification

Ettenson, Troy
St. Louis Univ Parks College
3312
Score: 447
Heat: 20
Position: 1

Distance Sco	ore: 99		
Penalties			
Card	Category	Penalty	Points
F Card	Final Turn	Over/Under shooting	50
G Card	Touchdown	Excessive float	200
Disqualificati	ons		

Landing 2 Detail						
Distance Score: 48 Penalties						
Card	Category	Penalty	Points			
F Card	Final Turn	Over/Under shooting	50			
Disqualifications						
Card	Disqualification					

Pettit, Hudson	Landing 1 De	etail		
St. Louis Univ Parks College	Distance Sco	ore:		
3313	Penalties			
Score: 650	Card	Category	Penalty	Points
	G Card	Touchdown	Go-around (own fault)	300
Heat: 12	F Card	Final Turn	Over/Under shooting	50
Position: 4	A Card	Other	Did Not Land	0
	Disqualificati	ons		
	Card	Disqu	alification	

anding 2 D	etail		
istance Sc enalties	ore:		
Card	Category	Penalty	Points
G Card	Touchdown	Go-around (own fault)	300
A Card	Other	Did Not Land	0
isqualificat	ions		
Card	Disqu	alification	

Chauhan, Harman
St. Louis Univ Parks College
3314
Score: 875
Heat: 28
Position: 2

Distance Sci	ore:		
enalties			
Card	Category	Penalty	Points
G Card	Touchdown	Go-around (own fault)	300
A Card	Other	Did Not Land	0
Disqualificat	ions		
Card	Disqu	alification	

Landing 2 D	etail				
Distance Sco Penalties	pre:				
Card	Category	Penalty	Points		
F Card	Final Turn	Over/Under shooting	50		
G Card	Touchdown	Bouncing	100		
A Card	Other	Out of Target Box	400		
C Card	Climbout	Poor tracking	25		
Disqualifications					
Card	Disqua	alification			

Sartoris, Santino
St. Louis Univ Parks College
3322
Score: 1150
Heat: 36
Position: 3

	_
Penalty	Poi
Over/Under shooting	50
00' AGL Addition of power after reduction	200
w 100' AGL Addition of power after reduction	200
Bouncing	100
Out of Target Box	400
	Over/Under shooting D0' AGL Addition of power after reduction w 100' AGL Addition of power after reduction Bouncing

Landing 2 Deta	il		
Distance Score Penalties	:		
Card	Category	Penalty	Points
A Card	Other	Out of Target Box	400
Disqualification	s		
Card	Diegu	alification	

Pattan, Noah	
The Ohio State University	
3411	
Score: 473	
Heat: 6	
Position: 3	

istance Sc	ore:		
Penalties			
Card	Category	Penalty	Points
F Card	Final Turn	Over/Under shooting	50
A Card	Other	Out of Target Box	400
Disqualificat	ions		
Card	Disa	ualification	

Landing 2 De	etail		
Distance Sco Penalties	ore: 23		
Card	Category	Penalty	Points
	ons		
Disqualificati			

Scolnick, Jackson	Landing 1 Det	ail			Landir
The Ohio State University	Distance Scor	-o: 54			Distan
3412	Penalties	6. 04			Penalt
Score: 78	Card	Category	Penalty	Points	Card
Heat: 30	Disqualificatio	ns			Disqu
Position: 2	Card	Disqualifie	cation		Card

nding 2 Detail			
stance Score: 2 nalties a rd	24 Category	Penalty	Points
squalifications		-	
ard	Disqualification		

Clayton, Nicholas	Landing 1 De	etail		
The Ohio State University	Distance Sco			
3413	Penalties	ne. 52		
Score: 580	Card	Category	Penalty	Points
Heat: 22	F Card	Final Turn	Over/Under shooting	50
Position: 1	G Card	Touchdown	Jamming/hard landing	400
	Disqualificati Card		alification	

Landing 2 De	etail			
Distance Sco Penalties	ore: 98			
Card	Category	Penalty	Points	
Disqualificati	ons			
Card	Disqualifi	cation		

Foote, Matthew	Landing 1 Detail		Landing 2 Detail		
The Ohio State University	Distance Score: 163		Distance Score: 2	4	
3418	Penalties		Penalties	.4	
Score: 212	Card Category Penalty P	Points	Card	Category	Penalty
Heat: 15	Disqualifications		C Card	Climbout	Poor tracking
Position: 4	Card Disqualification		Disqualifications		
			Card	Disqualificat	ion

Hahn, Zachary	Landing 1 Detai	I		
The Ohio State University	Distance Score:	. 11		
3423	Penalties	: 11		
Score: 105	Card	Category	Penalty	Points
Heat: 38	Disqualifications	3		
Position: 4	Card	Disqualifica	ation	

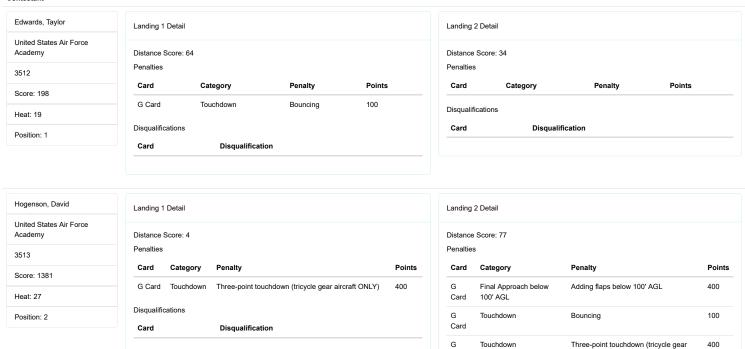
Boranian, John	Landing 1 Deta	il		
United States Air Force Academy	Distance Score	: 24		
3511	Penalties	•		.
Score: 259	Card	Category	Penalty	Points
000/0/ 200	F Card	Final Turn	Over/Under shooting	50
Heat: 3	1 Gaid	- mar rann	e ren en der en een s	
Position: 3	Disqualification	s		
	Card	Disquali	fication	

Landing 2 D	Detail		
Distance So Penalties	core: 44		
Card	Category	Penalty	Points
B Card	Takeoff Roll	Improper Crosswind Technique	50
Disqualifica	tions		
Card	Die	squalification	

Points

25

inding 2 D	otan		
istance Sc	ore: 35		
Penalties			
Card	Category	Penalty	Points
G Card	Touchdown	Bouncing	100
F Card	Final Turn	Over/Under shooting	50
Disqualificat	ions		
Card		alification	



Card

Card

Disqualifications

Scatena, Alex	Landing 1 Detai	I		
United States Air Force Academy	Distance Score:	27		
3517	Penalties			
Score: 218	Card	Category	Penalty	Points
Heat: 11	C Card	Crosswind	Irregular pattern	25
Position: 4	Disqualifications	5		
	Card	Disqualifi	ication	

Landing 2 Detail			
Distance Score: 6 Penalties Card	6 Category	Penalty	Points
G Card	Touchdown	Bouncing	100
Disqualifications			
Card	Disqualification		

aircraft ONLY)

Disqualification

Smith, Ronald
United States Air Force Academy
3524
Score: 730
Heat: 35
Position: 4

Landing 1 De	tail		
5			
Distance Sco	re: 102		
Penalties			
Card	Category	Penalty	Points
G Card	Touchdown	Bouncing	100
Disqualificatio	115		

Distance Penalties	Score: 78		
Card	Category	Penalty	Points
B Card	Takeoff Roll	Improper Crosswind Technique	50
F Card	Final Approach to 100' AGL	Addition of power after reduction	200
G Card	Final Approach below 100' AGL	Addition of power after reduction	200
G Card	Touchdown	Power left on at touchdown	200
Disqualific	cations		
Card	Disqualification		

Kohrell, Joshua

3617 Score: DQ Heat: 32 Position: 2

University of Nebraska -Omaha

Weston, Tristan	Landing 1 Detail				
University of Nebraska - Omaha	Distance Score: 56				
3613	Penalties				
Score: 456	Card	Category	Penalty	Points	
Heat: 24	Disqualifications				
Position: 1	Card	Disqualificat	ion		

Landing 2 Det	ail		
Distance Scor Penalties		Provide and the second s	Prints
Card A Card	Other	Penalty Out of Target Box	400
Disqualificatio		Out of Target DOX	400
Card	Disqu	alification	

Craft, Tyler	Landing 1 Detail			
University of Nebraska - Omaha	Distance Score: 7	1		
3614	Penalties			
Score: 249	Card	Category	Penalty	Points
Heat: 16	G Card	Touchdown	Ballooning	50
Position: 3	Disqualifications			
	Card	Disqualification		

Landing 2 De	itail		
Distance Sco Penalties	re: 78		
Card	Category	Penalty	Points
F Card	Final Turn	Over/Under shooting	50
Disqualification	ons		
Card	Disq	ualification	

Corey, Jonathan	Landing 1 Detail	Landing 2 Detail
University of Nebraska - Omaha	Distance Score: 107	Distance Score: 27
3615	Penalties	Penalties
Score: 134	Card Category Penalty Points	Card Category Penalty Points
Heat: 40	Disqualifications	Disqualifications
Position: 1	Card Disqualification	Card Disqualification

Denker, Trevor	Landing 1 De	tail		
University of Nebraska - Omaha	Distance Sco	re:		
3616	Penalties			
Score: 1050	Card	Category	Penalty	Points
	G Card	Touchdown	Bouncing	100
Heat: 8	E O and	Fig. al Trans	-	50
De sitierer 0	F Card	Final Turn	Over/Under shooting	50
Position: 3	A Card	Other	Out of Target Box	400
	Disqualificatio			
	Card	Disqua	lification	

Landing 1			
Distance S Penalties	core: 91		
Card	Category	Penalty	Points
C Card	Turn to Crosswind	Erratic & uncoordinated flight	25
Disqualifica	ations		
Card		ification	

tance Sco	ne.		
nalties			
Card	Category	Penalty	Points
G Card	Touchdown	Bouncing	100
Card	Other	Out of Target Box	400
qualificati	ons		
ard	Disqual	ification	

Landing 2	? Detail		
Distance	Score: 35		
Penalties			
Card	Category	Penalty	Points
F Card	Final Approach to 100' AGL	Addition of power after reduction	200
G Card	Final Approach below 100' AGL	Addition of power after reduction	200
G Card	Touchdown	Bouncing	100
G Card	Touchdown	Landing off runway centerline	100
Disqualific	cations		
Card	Disqualification		
F Card	Unsafe, careless, or hazar	dous operation	
G Card	Unsafe, careless, or hazar	dous operation	

Cleveland, Matthew	Landing 1 Detail	Landing 2 Detail
University of North Dakota	Distance Score: 98 Penalties	Distance Score: 4 Penalties
Score: 102	Card Category Penalty Points	Card Category Penalty Points
Heat: 12	Disqualifications	Disqualifications
Position: 2	Card Disqualification	Card Disqualification
Wells, Carson	Landing 1 Detail	Landing 2 Detail
Wells, Carson University of North Dakota	Landing 1 Detail Distance Score: 128	Landing 2 Detail Distance Score: 3

Score: 131 Heat: 28 Position: 4

Distance Score: 128
Penalties

 Card
 Category
 Penalty
 Points

 Disqualifications
 Card
 Disqualification

Landing 2 De	tail			
Distance Sco Penalties	re: 3			
Card	Category	Penalty	Points	
Disqualificatio	ons			
Card	Disqualific	ation		

Weiss, Mikayla	Landing 1 Det	tail		
University of North Dakota	Distance Scor	·o: 45		
3713	Penalties	e. 40		
Score: 370	Card	Category	Penalty	Points
Heat: 4	G Card	Touchdown	Bouncing	100
Position: 1	G Card	Touchdown	Excessive float	200
	Disqualificatio	ns		
	Card	Disqualif	ication	

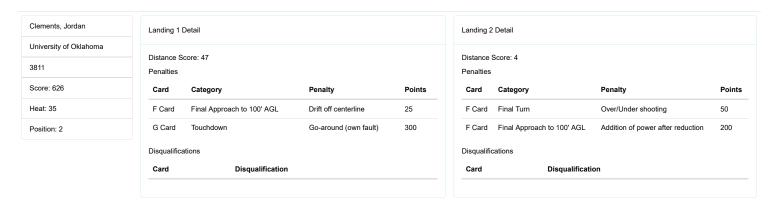
Landing 2 De	ətail			
Distance Sco Penalties	ore: 25			
Card	Category	Penalty	Points	
Disqualificati	ons			
Card	Disqualific	ation		

Dietz, Nathaniel	Landing 1 De	etail		
University of North Dakota	Distance Sco	ro: 24		
3716	Penalties	10. 24		
Score: 43	Card	Category	Penalty	Points
Heat: 20	Disqualificatio	ons		
Position: 3	Card	Disqualif	ication	

anding 2 De	ətail		
istance Sco	ore: 19		
Penalties			
Card	Category	Penalty	Points
Disqualificati	ons		
	Disqualifica	tion	

Kelley, Caroline	Landing 1 Detail			
University of North Dakota	Distance Score: 3	4		
3718	Penalties			
Score: 55	Card	Category	Penalty	Points
Heat: 36	Disqualifications			
Position: 2	Card	Disqualification		

Distance Sco	ore: 24		
Penalties			
Card	Category	Penalty	Points
Disqualificati	ons		
		cation	



Akin, Brett
University of Oklahoma
3814
Score: 1309
Heat: 11
Position: 3

Landing 1 De	etail		
Distance Sco Penalties	ore:		
Card	Category	Penalty	Points
G Card	Touchdown	Excessive float	200
F Card	Final Turn	Over/Under shooting	50
A Card	Other	Out of Target Box	400
Disqualificatio	ons		
Card	Disqua	alification	

Landing 2 D	Detail		
Distance So Penalties	xore: 59		
Card	Category	Penalty	Points
G Card	Touchdown	Excessive float	200
C Card	Turn to Crosswind	Low turn to crosswind	400
Disqualifica	tions		
Card	Disqualific	ation	



Penalty	Points
Excessive float	200
	-

Distance S Penalties	core: 37		
Card	Category	Penalty	Points
E Card	Base Leg	Addition of power after reduction	200
G Card	Touchdown	Excessive float	200
F Card	Final Turn	Over/Under shooting	50
Disqualifica	ations		
Card	Di	isqualification	

Shock, Lauren	Landing 1 Det	ail			Landing 2	2 Detail		
University of Oklahoma	Distance Scor	e.			Distance	Score: 115		
3816	Penalties				Penalties			
Score: 715	Card	Category	Penalty	Points	Card	Category	Penalty	Points
Heat: 19	A Card	Other	Out of Target Box	400	F Card	Final Approach to 100' AGL	Addition of power after reduction	200
Position: 2	Disqualificatio	ns			G Card	Final Approach below 100' AGL	Addition of power after reduction	200
	Card	Disqual	ification		Disqualifi	cations		
					Card	Disqualificatio	n	
Cole, Keishi	Landing 1 Det	ail			Landing 2	2 Detail		
University of Oklahoma	Distance Scor	-			Distance	Seere 70		
3819	Penalties	e.			Penalties			
Score: 670	Card	Category	Penalty	Points	Card	Category	Penalty Points	
Heat: 27	G Card	Touchdown	Excessive float	200	Disqualifi			

400

Disqualifications

Card

Jensen, Hunter Utah State University 3912 Score: 754 Heat: 4 Position: 2

Position: 1

A Card

Disqualifications Card

Other

Disqualification

Distance	Score: 4		
Penalties			
Card	Category	Penalty	Points
G Card	Final Approach below 100' AGL	Addition of power after reduction	200
G Card	Touchdown	Ballooning	50
F Card	Final Turn	Over/Under shooting	50
F Card	Final Approach to 100' AGL	Addition of power after reduction	200
C Card	Climbout	Poor tracking	25

Out of Target Box

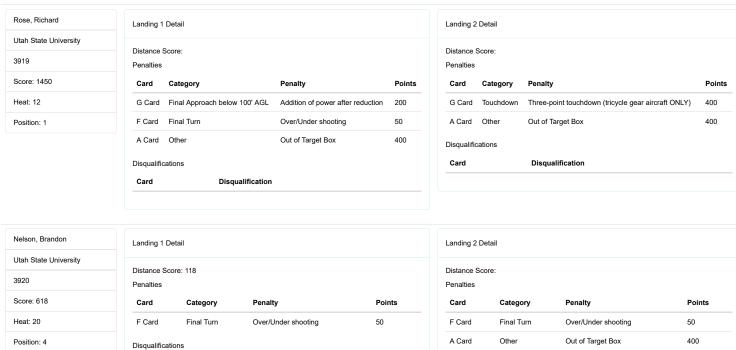
Landing 2 Detail			
Distance Score: Penalties Card	Category	Penalty	Points
		•	
A Card	Other	Out of Target Box	400
C Card	Climbout	Poor tracking	25
Disqualifications			
Card	Disquali	fication	
Card	Disquali	fication	

Disqualification

Barrus, Jared
Utah State University
3918
Score: 1223
Heat: 28
Position: 3

Distance S	Score: 23		
Penalties			
Card	Category	Penalty	Point
F Card	Final Turn	Over/Under shooting	50
F Card	Final Approach to 100' AGL	Addition of power after reduction	200
G Card	Touchdown	Excessive float	200
Disqualific	ations		
Card	Disqualification	on	

Distance Score: Penalties					
Card	Category	Penalty	Points		
G Card	Final Approach below 100' AGL	Addition of power after reduction	200		
G Card	Touchdown	Bouncing	100		
A Card	Other	Out of Target Box	400		
F Card	Final Turn	Over/Under shooting	50		
F Card	Final Approach to 100' AGL	Addition of power after reduction	200		
Disqualifi	cations				
Card	Disqualification				



Disqualifications Card

Dunn, Michael
Utah State University
3924
Score: 1322
Heat: 40
Position: 4

Card

Dietance	Score: 125		
Penaltie			
Card	Category	Penalty	Point
F Card	Final Turn	Over/Under shooting	50
F Card	Final Approach to 100' AGL	Addition of power after reduction	200
G Card	Final Approach below 100' AGL	Addition of power after reduction	200
G Card	Touchdown	Dragging	200
G Card	Touchdown	Three-point touchdown (tricycle gear aircraft ONLY)	400

Disqualification

Landing 2 D	etail		
Distance Sc Penalties	ore: 97		
Card	Category	Penalty	Points
F Card	Final Turn	Over/Under shooting	50
G Card	Touchdown	Excessive float	200
Disqualificat	ions		
Card	Disqua	lification	

Disqualification

		Landing 2	Detail		
		Distance S Penalties	Score: 26		
Penalty	Points	Card	Category	Penalty	Points
		F Card	Final Approach to 100' AG	Addition of power after reduction	n 200
n		C Card	Climbout	Poor tracking	25
		G Card	Final Approach below 100'	AGL Addition of power after reductio	n 200
		Disqualifica	ations		
		Card	Disqualific	ation	
		Landing 2	Detail		
			Score: 61		
nalty	Points	Card	Category	Penalty P	oints
it of Target Box	400	F Card	Final Turn	Over/Under shooting 5	0
		Disqualifica	ations		
n		Card	Disqualific	ation	
		Landing 2	Detail		
		Landing 2 Distance S Penalties			
alty	Points	Distance S	Score: 42	Penalty F	Points
alty /Under shooting	Points 50	Distance S Penalties	Score: 42 Category	-	Points 0
		Distance S Penalties Card	Score: 42 Category	-	
		Distance S Penalties Card F Card	Score: 42 Category	Over/Under shooting 5	
/Under shooting		Distance S Penalties Card F Card Disqualifica	Score: 42 Category Final Turn ations	Over/Under shooting 5	
/Under shooting		Distance S Penalties Card F Card Disqualifica	Score: 42 Category Final Turn ations	Over/Under shooting 5	
/Under shooting		Distance S Penalties Card F Card Disqualifica	Score: 42 Category I Final Turn d ations Disqualific	Over/Under shooting 5	
1	n nalty t of Target Box	n nalty Points t of Target Box 400	Penalty Points Penalty Points Card F Card C Card G Card Disqualific Disqualific Disqualific Disqualific Disqualific	Penalty Points Distance Score: 26 n Card Category F Card Final Approach to 100' AGL C Card Climbout G Card Final Approach below 100' Disqualifications Disqualifications Card Disqualifications Landing 2 Detail Disqualifications t of Target Box 400	Penalty Points Penalty Points Penalty Points Penalty Penalty Penalty Penalty Penalty Penalty Penalty Penalty Penalty Penalty Penalty Points Penalty Points Penalty Points Penalty Points Penalty Points Penalty Penalty Penalty Points Penalty Penalty Penalty Pen

4020
Score: 707
Heat: 18
Position: 1

Western Michigan University

Hoyle, Evan

4011 Score: 478

Heat: 10 Position: 4

Landing 1 I	Detail		
Distance S Penalties	core: 59		
Card	Category	Penalty	Points
G Card	Final Approach below 100' AGL	Diving for the line	400
G Card	Touchdown	Excessive float	200
Disqualifica	ations		
Card	Disgualification		

Landing 1	Detail		
Distance Penalties	Score: 22		
Card	Category	Penalty	Points
G Card	Final Approach below 100' AGL	Addition of power after reduction	200
G Card	Touchdown	Bouncing	100
F Card	Final Approach to 100' AGL	Addition of power after reduction	200
Disqualific	cations		
Card	Disqualification		

Landing 2 Detail			
Distance Score: 23 Penalties	3		
Card	Category	Penalty	Points
C Card	Climbout	Poor tracking	25
Disqualifications			
Card	Disqualification		

Landing 2 Detail			
Distance Score: 56 Penalties			
Card	Category	Penalty	Points
G Card	Touchdown	Bouncing	100
Disqualifications			
Card	Disgualification		